
MEYER MANSION

MANSIONS WITH A VIEW

FREEHOLD


BE AWED BY


UNRIVALLED PANORAMIC VIEWS



With the shimmering waters of the East Coast on one side and the landed enclave stretching to Paya Lebar on the other, Meyer Road is a coveted stretch of homes with unmatched vistas. It is here that Meyer Mansion is set to be an iconic home. Through deliberate and careful design, Meyer Mansion's vantage is elevated with floor to ceiling windows to maximise the stunning unblocked views of the sea and surrounding landed enclave.








AROUND THE NEIGHBOURHOOD AND BEYOND




SEA TO THE CITY





MODERN


MINIMALIST AND MONOCHROMATIC




At the break of dawn, a fleeting but majestic stillness occurs when the sky touches the sea, held together by a single horizon. Meyer Mansion is a reflection of that moment - a single tower reaching towards the sea and soaring into the sky.

Instantly recognisable as a one-of-a-kind architectural statement, Meyer Mansion is bold yet understated in its modern silhouette. Dark brown steel and burnished copper gold screens create a distinctive façade that distinguishes Meyer Mansion from its surroundings.

The perfect 'welcome home' begins at the entrance the former bungalows along Meyer Road were set back from the road
with a driveway lined with tropical trees leading to the front porch.
The same privacy and privilege is echoed at Meyer Mansion,
bringing back the nostalgia of the grand arrival in old stately mansions.









Along the coastline, the bungalows of the past were required to be set back at least 15m from the shore which is why they were fronted by a generous lawn and gardens filled with coconut and palm trees.

Similarly at Meyer Mansion, up to 80% of the entire development will be devoted to landscaping and amenities, including a Grand Lawn.









In the past, the laid-back charm of the breezy East Coast beach drew families looking for a weekend getaway where they could relax, swim and entertain.

Today, your getaway begins the moment you step into Meyer Mansion - take a dip in the pools, chill out at the Grand Lawn or host parties at the minimalistic Clubhouse and Beach House inspired by the old pavilions nestled in the gardens.





Beyond function, the layout for every mansion in the sky is inspired by the old Meyer Road bungalows where space was the true luxury.

Dining areas extend to the Asian kitchen or balcony, recalling the lifestyle of the fifties. Natural light fills the living spaces through panoramic windows that give you unrivalled views from the sea to the city, in your home.





CONTENTS




VISION



LOCATION



CONNECTIVITY



NEIGHBOURHOOD








FLOORPLANS



FITTINGS



DEVELOPER




MODERN LIVING INSPIRED BY THE CHARM OF THE PAST

In the past, the East Coast was a weekend seaside retreat for the wealthy; where many grand mansions used to line the beautiful coastal beach. The architecture here was distinctly set apart from the rest of the city with its unique old world charm. Inspired by its history and site context, Meyer Mansion combines understated luxury living and modern tropical architecture to create a new architectural benchmark.



In old bungalows, the verandah was a large and important space open to the outdoors.

It often functioned as sitting rooms that afforded the simple pleasures of looking out onto the front lawn or garden. That same privilege can be found at Meyer Mansion with deep and shaded balconies reminiscent of tropical verandahs where you can enjoy breakfast looking out to the East Coast, or simply watch the sun set over the city.





THE PRIVILEGE OF BEING


PERFECTLY POSITIONED





Meyer Mansion's rare location combines the laid-back charm of the East Coast whilst being perched right at the edge of the city. Multiple routes via the ECP or Nicoll Highway take you into the heart of downtown Central Business District (CBD), Marina Bay, Suntec City and the Civic District in under 10 minutes.





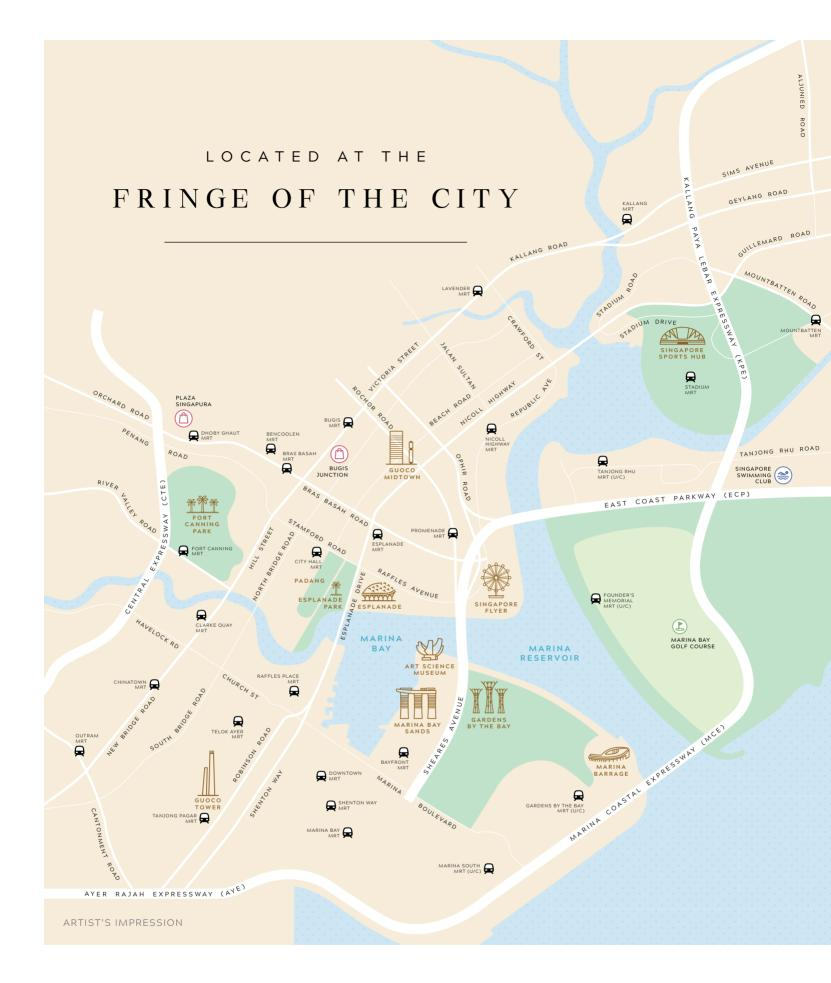






Whether to watch a concert or workout, the Singapore Sports Hub offers exciting choices just 4 minutes away from Meyer Mansion.

The Indoor and National Stadium both play host to top international acts, while the Kallang Wave Mall has a cinema, a supermarket and various restaurants to meet your every need.






Strategically located to give you quick and easy connections to major expressways like the ECP and MCE, means you are in the city or the airport within minutes. The infinite value of convenience and time-savings can only be commanded by an address in a prime location.

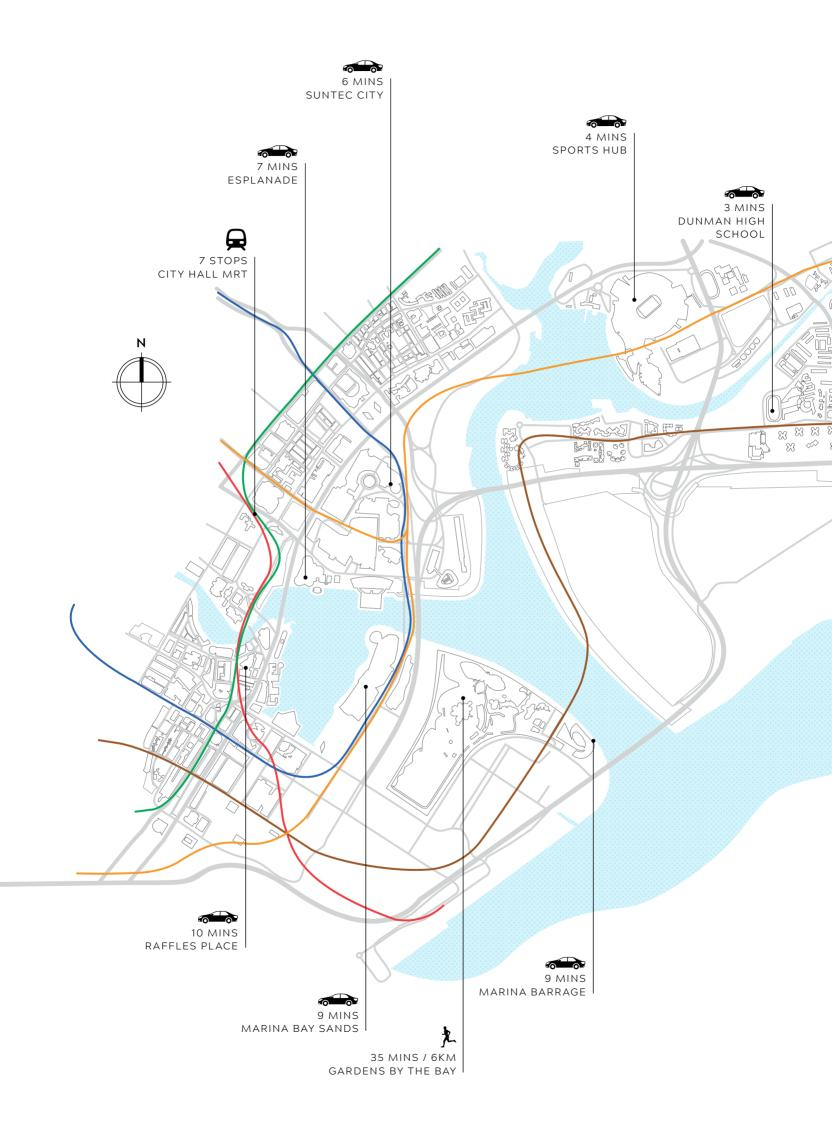


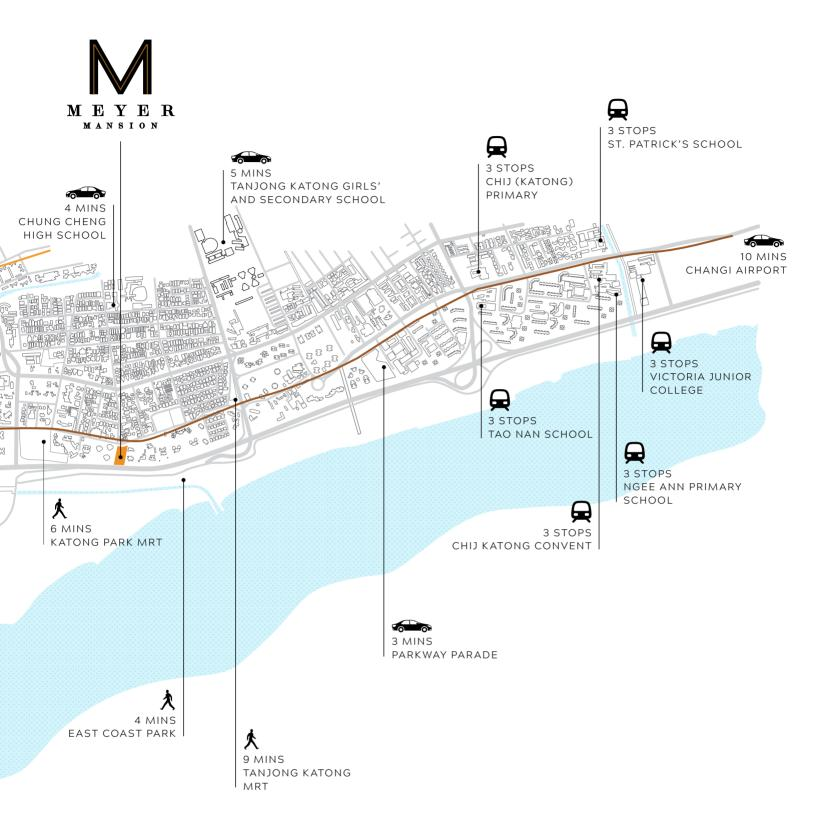




The city is truly at your doorstep with the upcoming Katong Park MRT Station just a 5-minute walk away. With the Thomson-East Coast MRT Line completion, Meyer Mansion will be just 6 stops away from Raffles Place MRT Station.

Those who drive will appreciate how the ECP is right outside and takes you into the heart of the Central Business District and the Marina Bay area in less than 10 minutes.





WELL-CONNECTED

TO ALL YOU NEED



THE CHARMING

NEIGHBOURHOOD



ALT. PIZZA PASTARIA ABATE AL FORNO

THE ORIGINAL KATONG LAKSA 328 KATONG LAKSA




IZA KOMA WAHIRO

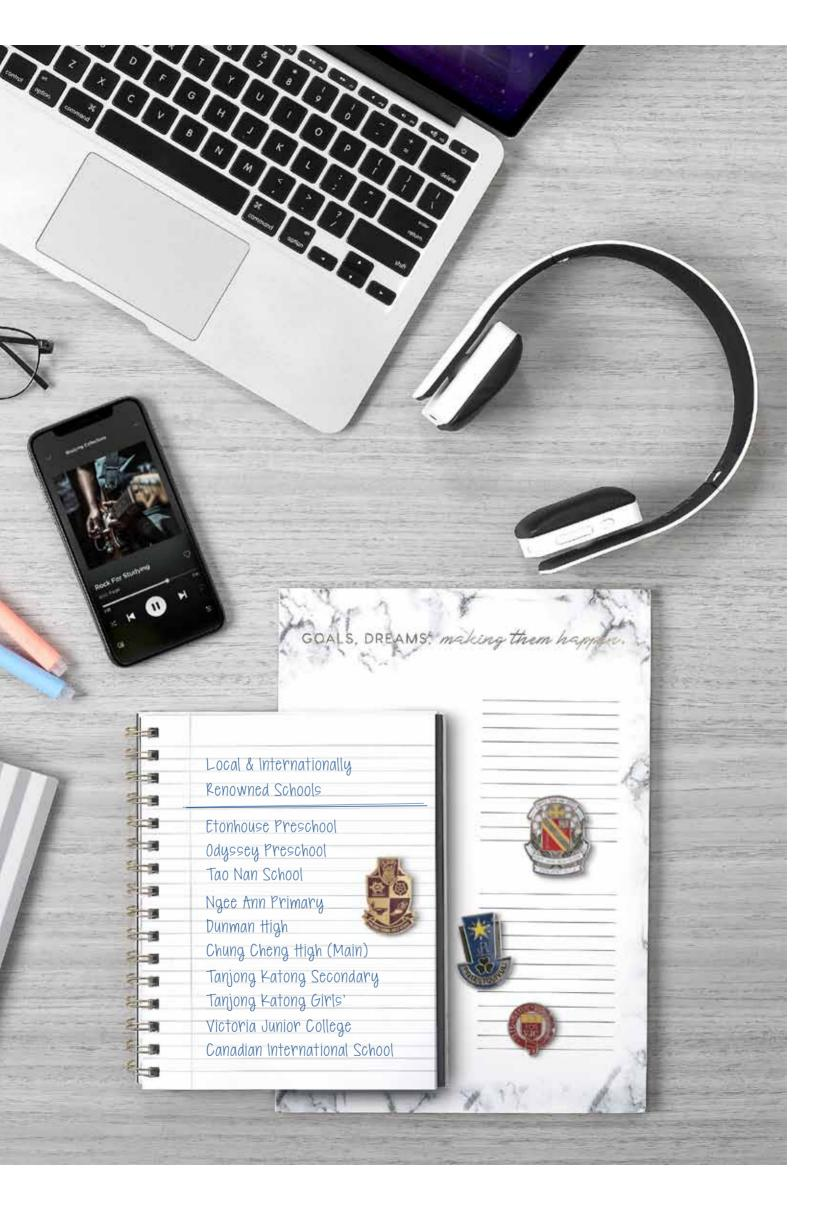
FIREBAKE
PICOTIN
RABBIT CARROT GUN

KIM CHOO KUEH CHANG RUMAH BEBE EAST COAST SEAFOOD CENTRE HOME OF SEAFOOD SIN HOI SAI UBIN KITCHEN



DELHI 6 THE MANGO TREE ZAFFRON KITCHEN







SITE PLAN

BASEMENT

1. ENTRANCE BOULEVARD

2. PEDESTRIAN ACCESS

3. RECEPTION LOUNGE

1ST STOREY

4. ARRIVAL COURT

5. GYM

6. CHANGING ROOM

7. CHILDREN'S PLAYGROUND

8. WATER COURTYARD

9. CHILDREN'S POOL

10. CLUBHOUSE

11. ALFRESCO DINING

12. LOUNGE DECK

13. LEISURE POOL

14. JACUZZI

15. BBQ PAVILION

16. OUTDOOR DINING

17. SWING GARDEN

18. GARDEN PODS

19. MIST GARDEN

20. GRAND LAWN

21. COASTAL WALK

22. COASTAL COURTYARD

23. COASTAL DECK

24. PALM DECK

25. 40M LAP POOL

26. BEACH HOUSE

27. BEACH ALFRESCO

28. COCONUT GROVE

29. SIDE GATE

OTHERS:

BASEMENT

A. BIN CENTRE

B. GENSET

C. SUBSTATION

D. GUARD HOUSE

ROOF

E. WATER TANK



YOUR

FREEHOLD HOME

UNIT FLOOR	1	2	3	4	5	6	7	8
25	A1-R	C2-R	C4-R (PL)	C3-R (PL)	B1-R	C1-R	D2-R (PL)	D1-R (PL)
24	A1	C2	C4 (PL)	C3 (PL)	B1	C1	D2 (PL)	D1 (PL)
23	A1	C2	C4 (PL)	C3 (PL)	B1	C1	D2 (PL)	D1 (PL)
22	A1	C2	C4 (PL)	C3 (PL)	B1	C1	D2 (PL)	D1 (PL)
21	A1	C2	C4 (PL)	C3 (PL)	B1	C1	D2 (PL)	D1 (PL)
20	A1	C2	C4 (PL)	C3 (PL)	B1	C1	D2 (PL)	D1 (PL)
19	A1	C2	C4 (PL)	C3 (PL)	B1	C1	D2 (PL)	D1 (PL)
18	A1	C2	C4 (PL)	C3 (PL)	B1	C1	D2 (PL)	D1 (PL)
17	A1	C2	C4 (PL)	C3 (PL)	B1	C1	D2 (PL)	D1 (PL)
16	A1	C2	C4 (PL)	C3 (PL)	B1	C1	D2 (PL)	D1 (PL)
15	A1	C2	C4 (PL)	C3 (PL)	B1	C1	D2 (PL)	D1 (PL)
14	A1	C2	C4 (PL)	C3 (PL)	B1	C1	D2 (PL)	D1 (PL)
13	A1	C2	C4 (PL)	C3 (PL)	B1	C1	D2 (PL)	D1 (PL)
12	Α1	C2	C4 (PL)	C3 (PL)	B1	C1	D2 (PL)	D1 (PL)
11	Α1	C2	C4 (PL)	C3 (PL)	B1	C1	D2 (PL)	D1 (PL)
10	A1	C2	C4 (PL)	C3 (PL)	B1	C1	D2 (PL)	D1 (PL)
09	Α1	C2	C4 (PL)	C3 (PL)	B1	C1	D2 (PL)	D1 (PL)
08	Α1	C2	C4 (PL)	C3 (PL)	B1	C1	D2 (PL)	D1 (PL)
07	Α1	C2	C4 (PL)	C3 (PL)	B1	C1	D2 (PL)	D1 (PL)
06	A1	C2	C4 (PL)	C3 (PL)	B1	C1	D2 (PL)	D1 (PL)
05	Α1	C2	C4 (PL)	C3 (PL)	B1	C1	D2 (PL)	D1 (PL)
04	Α1	C2	C4 (PL)	C3 (PL)	B1	C1	D2 (PL)	D1 (PL)
03	Α1	C2	C4 (PL)	C3 (PL)	B1	C1	D2 (PL)	D1 (PL)
02	A1	C2	C4 (PL)	C3 (PL)	B1	C1	D2 (PL)	D1 (PL)
01	A1-G	C2-G	C4-G (PL)	C3-G (PL)	B1-G	C1-G	D2-G (PL)	D1-G (PL)

TYPE A1	TYPE B1	TYPE C1	TYPE C2
1 BEDROOM	2 BEDROOM	3 BEDROOM	3 BEDROOM
TYPE C3 (PL) 3 BEDROOM PREMIUM	TYPE C4 (PL) 3 BEDROOM PREMIUM	TYPE D1 (PL) 4 BEDROOM PREMIUM	TYPE D2 (PL) 4 BEDROOM PREMIUM

TYPE A1 TYPE A1-R*

45 SQM / 484 SQFT

INCLUSIVE OF 4 SQM BALCONY & 2 SQM AC LEDGE

#02-01 TO #24-01

*#25-01

UNIT TYPE

1 BEDROOM



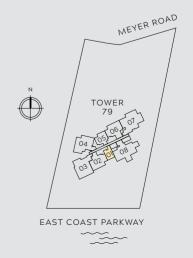


FRIDGE WCH WINE CHILLER
O DRYER GH GAS HOB

 IH
 INDUCTION HOB
 WM
 WASHER CUM DRYER

 SC
 SHOE CABINET
 SO
 COMBI STEAM OVEN

DB DISTRIBUTION BOARD
CO CONVECTIONAL OVEN
VD VACUUM DRAWER
W WASSIED



All plans are subject to amendments as may be approved by the relevant authorities. Floor areas are approximate measurements and are subjected to final survey.

TYPE B1

64 SQM / 689 SQFT

INCLUSIVE OF 6 SQM BALCONY & 3 SQM AC LEDGE

#02-05 TO #24-05

TYPE B1-R

82 SQM / 883 SQFT**

INCLUSIVE OF 6 SQM BALCONY, 3 SQM AC LEDGE & 18 SQM STRATA VOID

#25-05

UNIT TYPE

BEDROOM

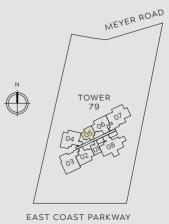




FRIDGE WCH WINE CHILLER DRYER GH GAS HOB INDUCTION HOB WM WASHER CUM DRYER SO COMBI STEAM OVEN


DB DISTRIBUTION BOARD CO CONVECTIONAL OVEN VD VACUUM DRAWER


All plans are subject to amendments as may be approved by the relevant authorities. Floor areas are approximate measurements and are subjected to final survey.











The 8 unique unit types at Meyer Mansion were created in various sizes and layouts to suit different needs and lifestyles. For instance, the meticulously planned layouts allow the flexibility of expanding the generously proportioned living rooms to give you even larger living spaces, perfect for entertaining.

TYPE C1

103 SQM / 1109 SQFT

INCLUSIVE OF 12 SQM BALCONY & 6 SQM AC LEDGE

#02-06 TO #24-06

TYPE C1-R

126 SQM / 1356 SQFT**

INCLUSIVE OF 12 SQM BALCONY, 6 SQM AC LEDGE & 23 SQM STRATA VOID

#25-06

UNIT TYPE

3 BEDROOM





 F
 FRIDGE
 WCH
 WINE CHILLER

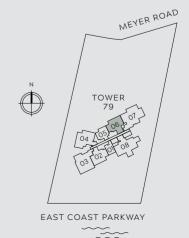
 D
 DRYER
 GH
 GAS HOB

 IH
 INDUCTION HOB
 WM
 WASHER CUM II

WM WASHER CUM DRYER
SO COMBI STEAM OVEN

DB DISTRIBUTION BOARD
CO CONVECTIONAL OVEN
VD VACUUM DRAWER

.....



TYPE C2

103 SQM / 1109 SQFT

INCLUSIVE OF 12 SQM BALCONY & 6 SQM AC LEDGE

#02-02 TO #24-02

TYPE C2-R

129 SQM / 1389 SQFT**

INCLUSIVE OF 12 SQM BALCONY, 6 SQM AC LEDGE & 26 SQM STRATA VOID

#25-02

UNIT TYPE

3 BEDROOM



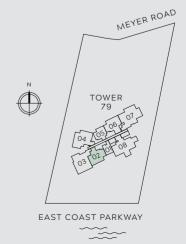


FRIDGE WCH WINE CHILLER
O DRYER GH GAS HOB
H INDUCTION HOB WM WASHER CUM DRYER

DB DISTRIBUTION BOARDCO CONVECTIONAL OVENVD VACUUM DRAWER

W WASH

......



SO COMBI STEAM OVEN



Through careful curation of spaces and materials, each unit type at Meyer Mansion has features of the old world charm with a twist of modern interpretation.



Reminiscent of tropical verandahs, the balconies are deep and wide with enclosable perforated screens acting as a thin veil to provide shade and privacy whilst letting light in. Full height panoramic picture-windows frame the expanded East Coast horizon to give you truly breathtaking views.

TYPE C3 (PL)

130 SQM / 1399 SQFT

INCLUSIVE OF 15 SQM BALCONY & 7 SQM AC LEDGE

#02-04 TO #24-04

TYPE C3-R (PL)

160 SQM / 1722 SQFT**

INCLUSIVE OF 15 SQM BALCONY, 7 SQM AC LEDGE & 30 SQM STRATA VOID

#25-04

UNIT TYPE

BEDROOM PREMIUM





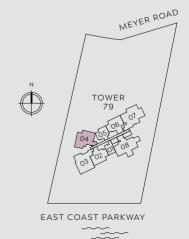
SC SHOE CABINET

FRIDGE WCH WINE CHILLER DRYER GH GAS HOB IH INDUCTION HOB

WM WASHER CUM DRYER COMBI STEAM OVEN

DB DISTRIBUTION BOARD CO CONVECTIONAL OVEN

VD VACUUM DRAWER



TYPE C4 (PL)

139 SQM / 1496 SQFT

INCLUSIVE OF 10 SQM BALCONY & 8 SQM AC LEDGE

#02-03 TO #24-03

TYPE C4-R (PL)

170 SQM / 1830 SQFT**

INCLUSIVE OF 10 SQM BALCONY, 8 SQM AC LEDGE & 31 SQM STRATA VOID

#25-03

UNIT TYPE

3 BEDROOM PREMIUM





SC SHOE CABINET


FRIDGE WCH WINE CHILLER
ODRYER GH GAS HOB
H INDUCTION HOB WM WASHER CUM DRYER


DB DISTRIBUTION BOARD
CO CONVECTIONAL OVEN
VD VACUUM DRAWER

SO COMBI STEAM OVEN W WASHER

EAST COAST PARKWAY

TOWER





Thoughtfully designed to be efficient and functional, the bedrooms at Meyer Mansion allow for the luxuries you desire. Some of the bedrooms can easily accommodate a super king size bed. While others give you the flexibility of transforming them into a family room, entertainment room, or simply expanding your living room.

TYPE D1 (PL)

160 SQM / 1722 SQFT

INCLUSIVE OF 22 SQM BALCONY & 8 SQM AC LEDGE

#02-08 TO #24-08

TYPE D1-R (PL)

195 SQM / 2099 SQFT**

INCLUSIVE OF 22 SQM BALCONY, 8 SQM AC LEDGE & 35 SQM STRATA VOID

#25-08

UNIT TYPE

4 BEDROOM PREMIUM



TYPE D2 (PL)

164 SQM / 1765 SQFT

INCLUSIVE OF 20 SQM BALCONY & 8 SQM AC LEDGE

#02-07 TO #24-07

TYPE D2-R (PL)

199 SQM / 2142 SQFT**

INCLUSIVE OF 20 SQM BALCONY, 8 SQM AC LEDGE & 35 SQM STRATA VOID

#25-07

UNIT TYPE

BEDROOM PREMIUM





SC SHOE CABINET

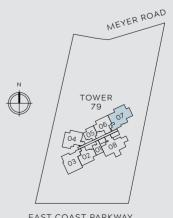
FRIDGE WCH WINE CHILLER DRYER GH GAS HOB INDUCTION HOB WM WASHER CUM DRYER DB DISTRIBUTION BOARD CO CONVECTIONAL OVEN ٧D VACUUM DRAWER

WASHER

All plans are subject to amendments as may be approved by the relevant authorities.


Floor areas are approximate measurements and are subjected to final survey.

COMBI STEAM OVEN









V-ZUG

HOOD, HOB,

COMBI OVEN (MICROWAVE,

STEAM & CONVECTION),

VACUUM SEALING DRAWER

LIEBHERR


REFRIGERATOR, WINE CHILLER

WHIRLPOOL

WASHER / DRYER

DURAVIT · HANSGROHE

SANITARY FITTINGS



TOUCH
TO STAY SMART



SMART HUB GATEWAY

CONTROL SELECTED LIGHTS AND AIRCONS FROM YOUR SMART PHONE

MOTION SENSOR

ACTIVATES LIGHTING AT PRIVATE LIFT LOBBIES


AIRCON CONTROL

COOL YOUR HOME FROM YOUR SMART PHONE

DIGITAL LOCK

LOCK AND UNLOCK YOUR HOME FROM YOUR SMART PHONE WITH THIS OPTIONAL FEATURE





PASSIONATELY CRAFTED

BY THE AWARD-WINNING TEAM







GuocoLand, since its listing on the Singapore Exchange in 1978, has been building remarkable homes for the most discerning.

Collaborating with distinguished names and the brightest talents has produced close to 11,000 abodes that have garnered numerous awards and accolades.

Whether in Singapore or across Asia, the GuocoLand brand has come to be known for projects that are unmistakably modern and sophisticated, yet livable and timeless.

