

Widely regarded as the top ten most beautiful flowers in the world, Gazanias are well-known to thrive and remain in bloom under sunshine. Also known as treasure flowers, Gazanias are revered for their large, daisy-like composite flower heads in brilliant shades of yellow and orange.

Inspired by the sun-loving gazania flowers basking in the radiant sunshine, The Gazania aims to bring forth this glorious warmth and vibrancy to residents as they delight in their home that truly celebrates and thrives under the sun.



FREEHOLD



Like a welcome ray of fresh sunshine, The Gazania arises as a landmark residence in a promising location that celebrates everything bright and beautiful.

The Gazania holds a coveted freehold status cocooned within the tranquility of a low-rise affluent private estate. Combining privacy and prestige with a high degree of accessibility, connectivity and convenience, this is a home composed for flourishing abundance and timeless value for generations to come.

URBAN PARADISE

The Gazania is superbly connected with an established and ever-expanding infrastructure of public transport and commuting networks that brings to you all of life's finest offerings. Revel in this urban paradise that encapsulates traditional to modern F&B delights, quality schools and enrichment institutions, and a wide array of recreational and leisure enjoyment.



BARTLEY MRT STATION

Go anywhere on the island quickly and easily by taking just a 3-min walk to Bartley MRT Station along the Circle Line, where the Serangoon Interchange is only one stop away from the city's best offerings.



BIDADARI PARK

Image courtesy of the Housing & Development Board



ST. GABRIEL'S PRIMARY SCHOOL



STAMFORD AMERICAN INTERNATIONAL SCHOOL



MARIS STELLA HIGH SCHOOL



NEX SHOPPING MALL



SERANGOON MRT STATION

With the Serangoon MRT just a stop away, you are within close reach to Singapore's well-loved places for quintessential local delights and quality schools.

KOVAN HEARTLAND MALL



CHOMP CHOMP FOOD CENTRE



SERANGOON STADIUM



SERANGOON MRT STATION



Connected easily by the Paya Lebar MRT Interchange Station, Paya Lebar Central is a vibrant commercial hub that is shaping up to be a new metropolis with premium offices, exciting shopping malls, homes and excellent dining options.





GEYLANG SERAI



KINEX SHOPPING MALL

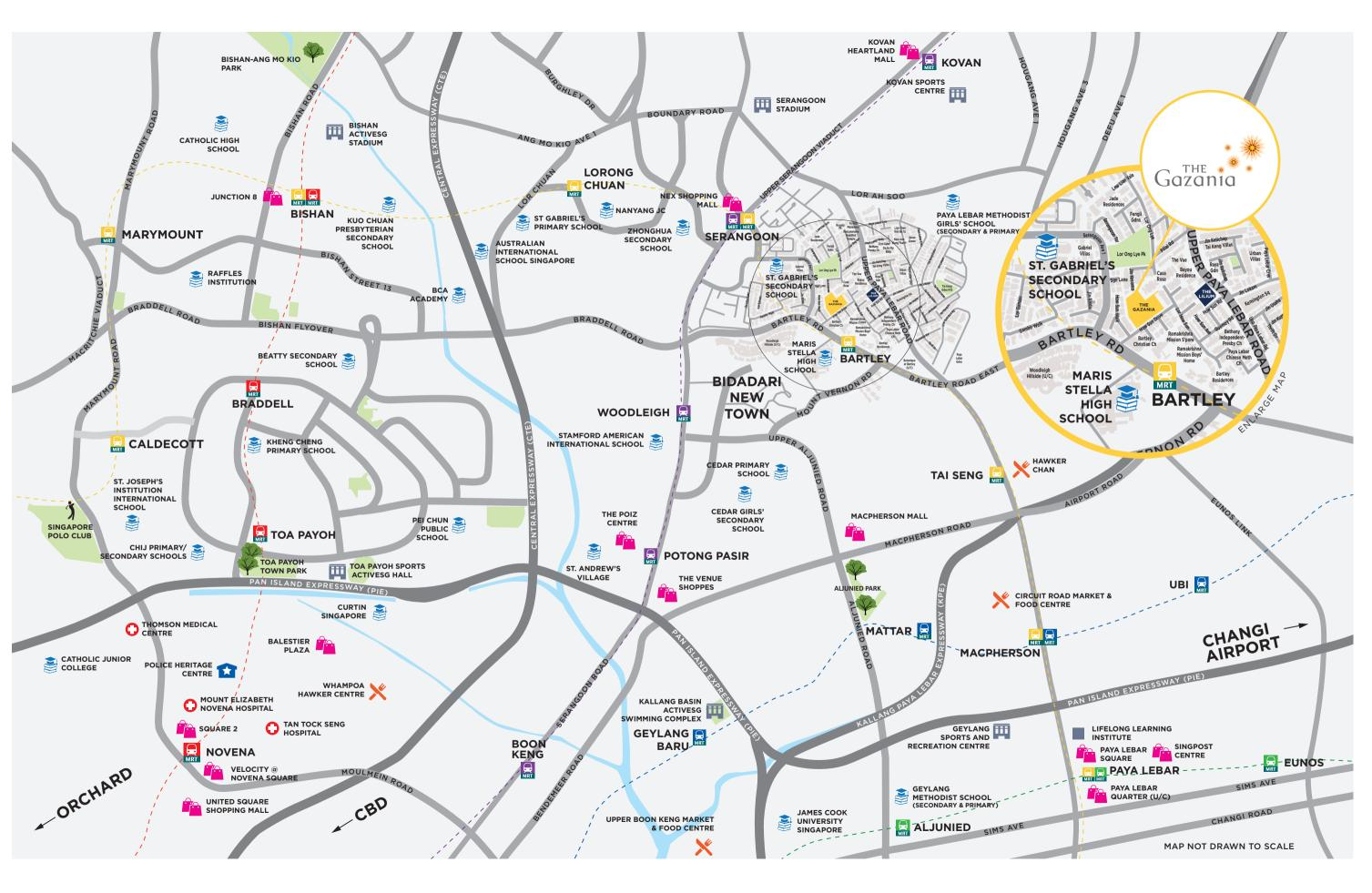


PAYA LEBAR CENTRAL

Where the world revolves around you

Not only does the sun always shine at The Gazania, just about everything under the sun can be found near your own sweet home.









A sense of arrival where residents and guests are greeted by an impressive canopy the moment they arrive at the entrance portal.

The Gazania suits a diverse community with 250 freehold condominium units offering a choice of 1-, 2-, 3-, 4-bedroom types and luxurious penthouses. Nestled within a predominately landed, low-rise private housing estate, The Gazania's seven 5-storey blocks are gracefully perched on various undulations to offer enchanting views of a lush landscaped terrain interlacing within generous facilities and amenities.










wellness in mind, all aimed at complete enjoyment of body, mind and soul. Whether one enjoys bustling family gatherings or solitude peaceful respite, these have been generously and thoughtfully catered to suit one and all of its residents' varied lifestyles.




A distinctive 3-storey Clubhouse with an outdoor pavilion on 2^{nd} storey forms a focal point amidst the lush landscape. The tiered landscape design with many recreational facilities create a vibrant and exciting communal environment for residents to bask in.

For those who prefer an in-door work out, a gym is housed on the 1st storey of the Clubhouse and for others who prefer outdoor activities, a fitness area awaits.







At the heart of the landscape deck features an elevated 50-metre lap pool with a majestic cascading water wall that is specially formed as a signature element amongst the curated grounds.

An aqua zone with various water activities such as spa pool, a kid's pool and pool deck is designed around the Clubhouse, catering to the differing needs of the residents.





Outdoor Fitness Area, Kid's Playground and Pavilion



THE GIFT OF SPACE AND FREEDOM




Living and Dining Areas



Whether for the individual, married couple or multi-generational family, this is an abode that is smartly designed to ably meet a variety of needs. For accentuated grandeur, ground floor units enjoy higher floor-to-ceiling heights, while penthouses display luxurious double volume living spaces, elevating personal space to a whole new level of splendour. Extensive use of glass and balconies also allows residents to enjoy the vibrant landscape views from within their homes. Offering ownership in perpetuity, a residence at The Gazania is a privilege that can be treasured for generations.








Master Bath

Master Bedroom



Bedroom 4

Cognizant of the affluent lifestyles of its residents, The Gazania is a crafted masterpiece on all fronts, both inside and out. Tastefully selected finishes in fine workmanship and a collection of appliances from world-renowned brands path the way for exclusive elegant living.



Junior Master Bedroom



Bedroom 3





A QUALITY MASTERPIECE









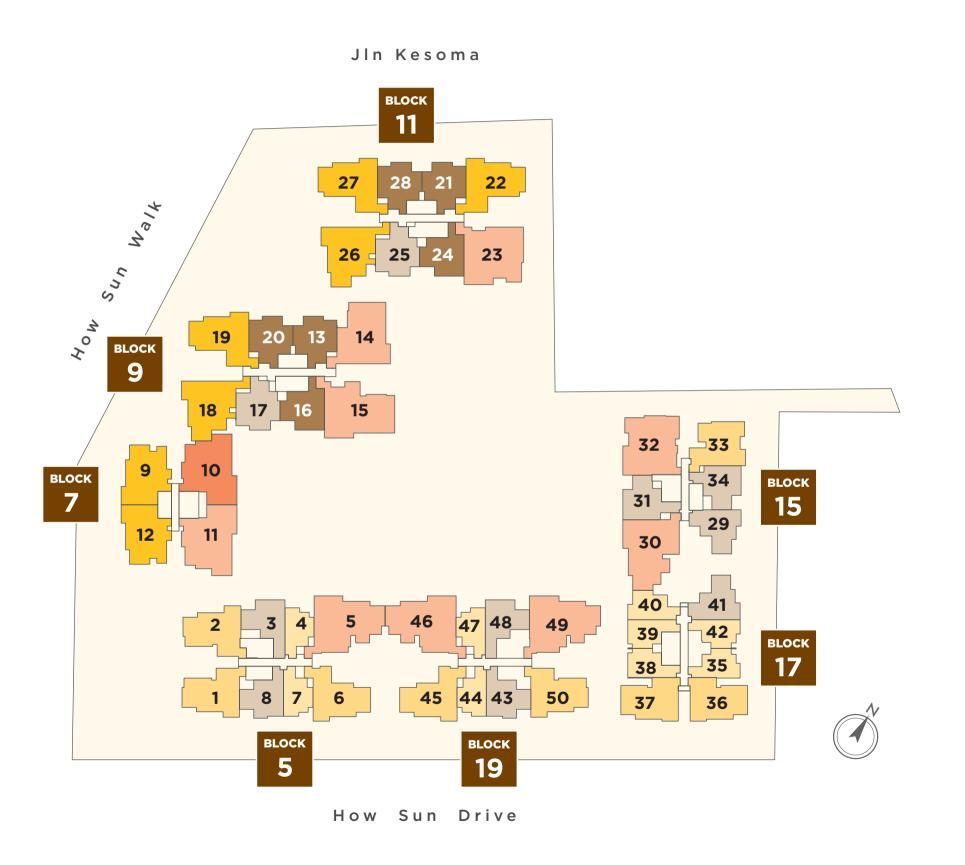






LAUFEN

KEY PLAN



DIAGRAMMATIC CHART

LOCK	1	2	3	4	5	6	7	8	
_		C4B	B2		D1C	C5		B1	
5 ⁵		C4B	B2	A1 A1	DIC DIC	C5	A1 A1	B1	
3	_	C4B	B2	A1	D1C	C5	A1	B1	
2		C4B	B2	A1	D1C	C5	A1	B1	
1		C4BP	B2P	A1P	D1CM	C5P	A1P	B1P	
	0	10	11	12					
OCK	9	10	11	12					
7		PH6	PH5	C3					
		D3A	D3B D3B	C3					
2		D3A D3A	D3B	C3					
1		D3AM	D3BM	C3P					
	17	14	15	16	17	10	10	20	
LOCK	13	14	15	16	17	18	19	20	
9 4		D5	D4	B7	B8	C2	C1	B6 B6	
			D4	B7	B8	C2	C1	_	
2		D5	D4	B7 B7	B8 B8	C2	C1 C1	B6 B6	
1		D5M	D4M	B7P	B8P	C2P	C1P	B6P	
LOCK	21	22	23	24	25	26	27	28	
11 5		C1	PH7	В7	B8	C2	C1	B6	
		C1	D6B	B7	B8	C2	C1	B6	
3		C1	D6B	B7	B8	C2	C1	B6	
2		C1D	D6B	B7	B8	C2	C1D	B6	
1	B6P	C1P	D6BM	B7P	B8P	C2P	C1P	В6Р	
LOCK	29	30	31	32	33	34			
Lоск 15 ⁵	В3	PH2	В4	PH1	C6	B5			
	В3	D2	В4	D6A	C6	B5			
3	В3	D2	B4	D6A	C6	B5			
2	В3	D2	В4	D6A	C6	B5			
1	B3P	D2M	B4P	D6AM	C6P	B5P			
LOCK	35	36	37	38	39	40	41	42	
	А3	C7	C7	A2	A2	A4	В3	A3	
17 📑		C7	C7	A2	A2	A4	В3	А3	
3		C7	C7	A2	A2	A4	В3	A3	
2	A3	C7	C7	A2	A2	A4	В3	A3	
1	A3P	C7P	C7P	A2P	A2P	A4P	ВЗР	A3P	
0.01/	43	44	45	46	47	48	49	50	
LOCK 5		A1	C5	PH4	A1	B2	PH3	C4A	
19		A1	C5	D1B	A1	B2	D1A	C4A	
3		A1	C5	D1B	A1	B2	D1A	C4A	
2		A1	C5	D1B	A1	B2	D1A	C4A	
1		A1P	C5P	D1BM	A1P	B2P	D1AM	C4AP	
	1-Bedroom	,	2-Bedroor	n + Study	7_0	Bedroom Pren	nium	4-Bedroo	m +
	i-bedroom		2-Deuroon	n + Study	3-0	Jeanooni Pien	iliulii	4-Pear00	*
						Na alua e e e		.	
	2-Bedroon	n	3-Bedroor	n	4-E	Bedroom		Penthous	е

TYPE A1P

1-BEDROOM

41 sq m / (approx. 441 sq ft)
INCLUSIVE OF 5 SQ M BALCONY & 2 SQ M AC LEDGE

BLK 5 #01-04 #01-07*

BLK 19 #01-44 #01-47*

(*) MIRROR IMAGE

TYPE A1

41 sq m / (approx. 441 sq ft)
INCLUSIVE OF 5 SQ M BALCONY & 2 SQ M AC LEDGE
BLK 5 #02-04 #02-07*
#03-04 #03-07*
#04-04 #04-07*

#05-07*

#02-44 #02-47* #03-44 #03-47* #04-44 #04-47* #05-44 #05-47*

#05-04



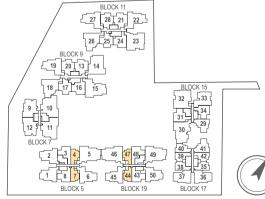


LEGEND:

F - Fridge DB - Distribution Board WC - Water Closet W/D - Washer cum Dryer AC - Aircon Ledge

All plans are subjected to amendments as may be approved by the relevant authorities. Floor areas are approximate measurements and are subjected to final survey.

The balcony shall not be enclosed unless with the approved screen. For an illustration of the approved balcony screen, please refer to 'Annexure 1' of this brochure.



Key plan not to scale.

TYPE A2P

1-BEDROOM

43 sq m / (approx. 463 sq ft)
INCLUSIVE OF 5 SQ M BALCONY & 2 SQ M AC LEDGE

BLK 17 #01-38 #01-39*

(*) MIRROR IMAGE

TYPE A2

43 sq m / (approx. 463 sq ft)
INCLUSIVE OF 5 SQ M BALCONY & 2 SQ M AC LEDGE

BLK 17 #02-38 #02-39* #03-38 #03-39* #04-38 #04-39*

#05-38 #05-39*

(*) MIRROR IMAGE

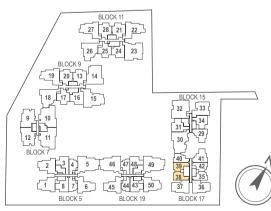




LEGEND:

F - Fridge DB - Distribution Board WC - Water Closet W/D - Washer cum Dryer AC - Aircon Ledge

All plans are subjected to amendments as may be approved by the relevant authorities. Floor areas are approximate measurements and are subjected to final survey.



Key plan not to scale.

TYPE A3

1-BEDROOM

41 sq m / (approx. 441 sq ft)
INCLUSIVE OF 5 SQ M BALCONY & 2 SQ M AC LEDGE

BLK 17 #01-42

01-42 #01-35*

(*) MIRROR IMAGE

41 sq m / (approx. 441 sq ft)
INCLUSIVE OF 5 SQ M BALCONY & 2 SQ M AC LEDGE

BLK 17 #02-42 #02-35* #03-42 #03-35*

> #04-42 #04-35* #05-42 #05-35*

(*) MIDDOD IM

(*) MIRROR IMAGE



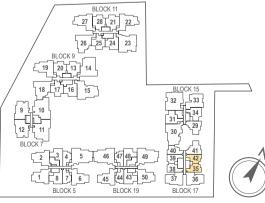


LEGEND:

F - Fridge DB - Distribution Board WC - Water Closet W/D - Washer cum Dryer AC - Aircon Ledge

All plans are subjected to amendments as may be approved by the relevant authorities. Floor areas are approximate measurements and are subjected to final survey.

The balcony shall not be enclosed unless with the approved screen. For an illustration of the approved balcony screen, please refer to 'Annexure 1' of this brochure.



Key plan not to scale.

TYPE A4P

1-BEDROOM

43 sq m / (approx. 463 sq ft)
INCLUSIVE OF 5 SQ M BALCONY & 2 SQ M AC LEDGE

BLK 17 #01-40

TYPE A4

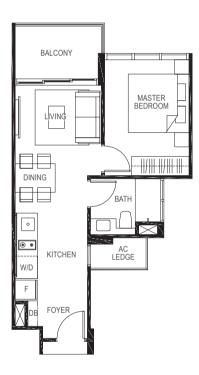
1-BEDROOM

43 sq m / (approx. 463 sq ft)
INCLUSIVE OF 5 SQ M BALCONY & 2 SQ M AC LEDGE

BLK 17 #02-40

#03-40 #04-40

#05-40

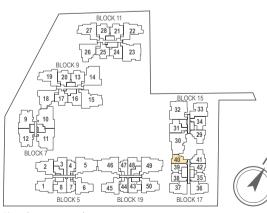




LEGEND:

F - Fridge DB - Distribution Board WC - Water Closet W/D - Washer cum Dryer AC - Aircon Ledge

All plans are subjected to amendments as may be approved by the relevant authorities. Floor areas are approximate measurements and are subjected to final survey.



Key plan not to scale.

2-BEDROOM

59 sq m / (approx. 635 sq ft)
INCLUSIVE OF 6 SQ M BALCONY & 3 SQ M AC LEDGE

BLK 5 #01-08

BLK 19 #01-43*

(*) MIRROR IMAGE

TYPE B1

59 sq m / (approx. 635 sq ft)
INCLUSIVE OF 6 SQ M BALCONY & 3 SQ M AC LEDGE

BLK 5 #02-08 #03-08 #04-08 #05-08

#03-43* #04-43* #05-43* (*) MIRROR IMAGE



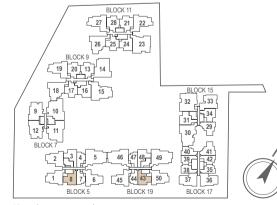


LEGEND:

F - Fridge DB - Distribution Board WC - Water Closet W/D - Washer cum Dryer AC - Aircon Ledge

All plans are subjected to amendments as may be approved by the relevant authorities. Floor areas are approximate measurements and are subjected to final survey.

The balcony shall not be enclosed unless with the approved screen. For an illustration of the approved balcony screen, please refer to 'Annexure 1' of this brochure.



Key plan not to scale.

TYPE B2P

2-BEDROOM

59 sq m / (approx. 635 sq ft)
INCLUSIVE OF 6 SQ M BALCONY & 2 SQ M AC LEDGE

BLK 19 #01-48

BLK 5 #01-03*

(*) MIRROR IMAGE

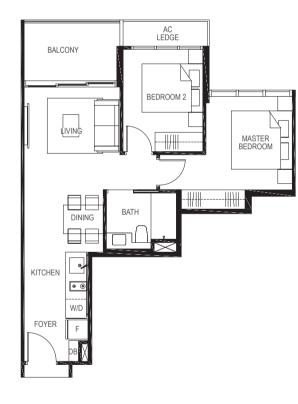
TYPE B2

59 sq m / (approx. 635 sq ft)

INCLUSIVE OF 6 SQ M BALCONY & 2 SQ M AC LEDGE

BLK 19 #02-48 #03-48 #04-48 #05-48

BLK 5 #02-03* #03-03* #04-03* #05-03*

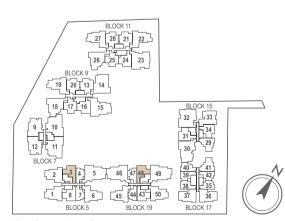




LEGEND:

F - Fridge DB - Distribution Board WC - Water Closet W/D - Washer cum Dryer AC - Aircon Ledge

All plans are subjected to amendments as may be approved by the relevant authorities. Floor areas are approximate measurements and are subjected to final survey.



Key plan not to scale.

2-BEDROOM

58 sq m / (approx. 624 sq ft)
INCLUSIVE OF 6 SQ M BALCONY & 3 SQ M AC LEDGE

BLK 15 #01-29 BLK 17 #01-41*

(*) MIRROR IMAGE

TYPE B3

58 sq m / (approx. 624 sq ft)
INCLUSIVE OF 6 SQ M BALCONY & 3 SQ M AC LEDGE

BLK 15 #02-29 #03-29 #04-29 #05-29 BLK 17 #02-41* #03-41* #04-41*

(*) MIRROR IMAGE





LEGEND:

F - Fridge DB - Distribution Board WC - Water Closet W/D - Washer cum Dryer AC - Aircon Ledge

All plans are subjected to amendments as may be approved by the relevant authorities. Floor areas are approximate measurements and are subjected to final survey.

The balcony shall not be enclosed unless with the approved screen. For an illustration of the approved balcony screen, please refer to 'Annexure 1' of this brochure.



Key plan not to scale.

TYPE B4P

2-BEDROOM

63 sq m / (approx. 678 sq ft) INCLUSIVE OF 6 SQ M BALCONY & 3 SQM AC LEDGE

BLK 15 #01-31

TYPE B4

63 sq m / (approx. 678 sq ft)
INCLUSIVE OF 6 SQ M BALCONY & 3 SQ M AC LEDGE

BLK 15 #02-31

#03-31

#04-31 #05-31

BALCONY

BEDROOM 2

MASTER BEDROOM

DINING

W/D

KITCHEN

W/D

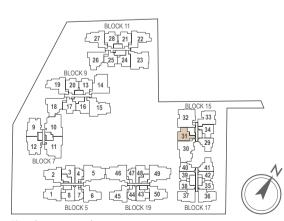
BATH



LEGEND:

F - Fridge DB - Distribution Board WC - Water Closet W/D - Washer cum Dryer AC - Aircon Ledge

All plans are subjected to amendments as may be approved by the relevant authorities. Floor areas are approximate measurements and are subjected to final survey.



Key plan not to scale.

TYPE B5P

2-BEDROOM

58 sq m / (approx. 624 sq ft) INCLUSIVE OF 6 SQ M BALCONY & 3 SQ M AC LEDGE

BLK 15 #01-34

TYPE B5

2-BEDROOM

58 sq m / (approx. 624 sq ft) INCLUSIVE OF 6 SQ M BALCONY & 3 SQ M AC LEDGE

BLK 15 #02-34 #03-34 #04-34 #05-34



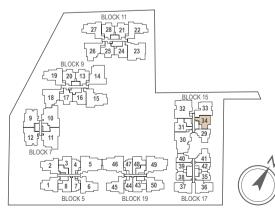


LEGEND:

F - Fridge DB - Distribution Board WC - Water Closet W/D - Washer cum Dryer AC - Aircon Ledge

All plans are subjected to amendments as may be approved by the relevant authorities. Floor areas are approximate measurements and are subjected to final survey.

The balcony shall not be enclosed unless with the approved screen. For an illustration of the approved balcony screen, please refer to 'Annexure 1' of this brochure.



Key plan not to scale.

TYPE B6P

2-BEDROOM + STUDY

64 sq m / (approx. 689 sq ft) INCLUSIVE OF 8 SQ M BALCONY & 3 SQ M AC LEDGE

BLK 9 #01-20 #01-13* **BLK 11** #01-21* #01-28

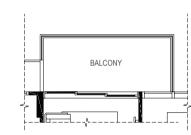
(*) MIRROR IMAGE

TYPE B6

65 sq m / (approx. 700 sq ft) INCLUSIVE OF 8 SQ M BALCONY & 3 SQ M AC LEDGE

#02-20 #02-13* #01-13* #03-20 #04-20 #01-13* #01-13* #05-20 BLK 11 #02-28 #01-21* #03-28 #01-21* #04-28 #01-21* #01-21* #05-28

(*) MIRROR IMAGE



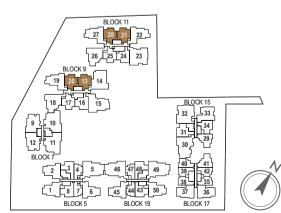




LEGEND:

F - Fridge DB - Distribution Board WC - Water Closet W/D - Washer cum Dryer AC - Aircon Ledge

 $All \ plans \ are subjected \ to \ amendments \ as \ may \ be \ approved \ by \ the \ relevant \ authorities. \ Floor \ areas \ are \ approximate \ measurements$ and are subjected to final survey.



Key plan not to scale.

2-BEDROOM + STUDY

63 sq m / (approx. 678 sq ft) INCLUSIVE OF 6 SQ M BALCONY & 3 SQ M AC LEDGE

BLK 9 #01-16

BLK 11 #01-24

TYPE B7

63 sq m / (approx. 678 sq ft) INCLUSIVE OF 6 SQ M BALCONY & 3 SQ M AC LEDGE

BLK 9 #02-16 #03-16 #04-16 #05-16 #02-24 #03-24 #04-24 #05-24



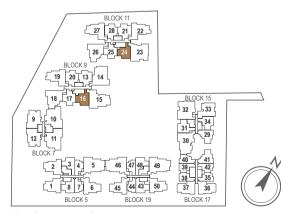


LEGEND:

F - Fridge DB - Distribution Board WC - Water Closet W/D - Washer cum Dryer AC - Aircon Ledge

All plans are subjected to amendments as may be approved by the relevant authorities. Floor areas are approximate measurements and are subjected to final survey.

The balcony shall not be enclosed unless with the approved screen. For an illustration of the approved balcony screen, please refer to 'Annexure 1' of this brochure.



Key plan not to scale.

TYPE B8P

2-BEDROOM

61 sq m / (approx. 657 sq ft) INCLUSIVE OF 8 SQ M BALCONY & 3 SQ M AC LEDGE

BLK 9 #01-17 BLK 11 #01-25

TYPE B8

61 sq m / 657 sq ft

#04-25

#05-25

INCLUSIVE OF 7.5 SQ M BALCONY & 2.6 SQ M AC LEDGE

BLK 9 #02-17 #03-17 #04-17 #05-17 BLK 11 #02-25 #03-25

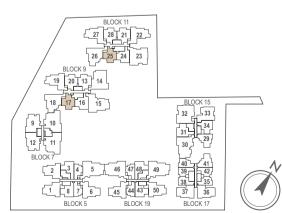
BALCONY MASTER DINING BEDROOM 2



LEGEND:

F - Fridge DB - Distribution Board WC - Water Closet W/D - Washer cum Dryer AC - Aircon Ledge

All plans are subjected to amendments as may be approved by the relevant authorities. Floor areas are approximate measurements are provided by the relevant authorities of the provided by the relevant authorities. Floor areas are approximate measurements are approximate measurements are approximate measurements and the provided by the relevant authorities. Floor areas are approximate measurements are approximate measurements and the provided by the relevant authorities. Floor areas are approximate measurements are approximate measurements and the provided by the relevant authorities are approximate measurements are approximated by the relevant authorities are approximated by the relevant are approximaand are subjected to final survey.



Key plan not to scale.

TYPE C1P

3-BEDROOM PREMIUM

92 sq m / (approx. 990 sq ft)

INCLUSIVE OF 6 SQ M BALCONY & 4.0 SQ M AC LEDGE

BLK 9 #01-19

BLK 11 #01-27 #01-22*

(*) MIRROR IMAGE

TYPE C1

92 sq m / (approx. 990 sq ft)
INCLUSIVE OF 6 SQ M BALCONY & 4.0 SQ M AC LEDGE

#02-19 #03-19 #04-19 #05-19

BLK 11 #02-27 #02-22* #03-27 #03-22* #04-27 #04-22* #05-27 #05-22*

(*) MIRROR IMAGE



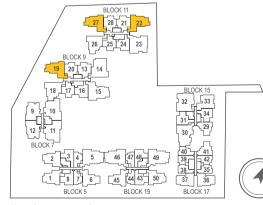


LEGEND:

F - Fridge DB - Distribution Board WC - Water Closet W/D - Washer cum Dryer AC - Aircon Ledge

All plans are subjected to amendments as may be approved by the relevant authorities. Floor areas are approximate measurements and are subjected to final survey.

The balcony shall not be enclosed unless with the approved screen. For an illustration of the approved balcony screen, please refer to 'Annexure 1' of this brochure.



Key plan not to scale.

TYPE C2P

3-BEDROOM PREMIUM

98 sq m / (approx. 1055 sq ft)
INCLUSIVE OF 7 SQ M BALCONY & 5 SQ M AC LEDGE

BLK 9 #01-18

BLK 11 #01-26

TYPE C2

98 sq m / (approx. 1055 sq ft)
INCLUSIVE OF 7 SQ M BALCONY & 5 SQ M AC LEDGE

BLK 9 #02-18 #03-18 #04-18 #05-18

BLK 11 #02-26 #03-26 #04-26 #05-26

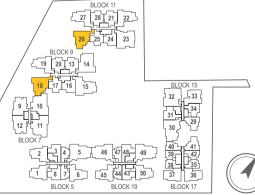




LEGEND:

F - Fridge DB - Distribution Board WC - Water Closet W/D - Washer cum Dryer AC - Aircon Ledge

All plans are subjected to amendments as may be approved by the relevant authorities. Floor areas are approximate measurements and are subjected to final survey.



Key plan not to scale.

TYPE C3

3-BEDROOM PREMIUM

89 sq m / (approx. 958 sq ft) INCLUSIVE OF 7 SQ M BALCONY & 4 SQ M AC LEDGE

BLK 7 #01-12 #01-09*

(*) MIRROR IMAGE

89 sq m / (approx. 958 sq ft) INCLUSIVE OF 7 SQ M BALCONY & 4 SQ M AC LEDGE

BLK 7 #02-12 #02-09* #03-12 #03-09*

> #04-12 #04-09* #05-12

#05-09* (*) MIRROR IMAGE



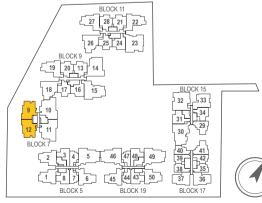


LEGEND:

F - Fridge DB - Distribution Board WC - Water Closet W/D - Washer cum Dryer AC - Aircon Ledge

All plans are subjected to amendments as may be approved by the relevant authorities. Floor areas are approximate measurements and are subjected to final survey.

The balcony shall not be enclosed unless with the approved screen. For an illustration of the approved balcony screen, please refer to 'Annexure 1' of this brochure.



Key plan not to scale.

TYPE C4AP

3-BEDROOM

84 sq m / (approx. 904 sq ft) INCLUSIVE OF 6 SQ M BALCONY & 4 SQ M AC LEDGE

BLK 5 #01-01*

(*) MIRROR IMAGE

BLK 19 #01-50

TYPE C4A

84 sq m / (approx. 904 sq ft) INCLUSIVE OF 6 SQ M BALCONY & 4 SQ M AC LEDGE

BLK 19	#02-50	BLK 5	#02-01*
	#03-50		#03-01*
	#04-50		#04-01*
	#05-50		#05-01*
			(*) MIRROR IMAGE



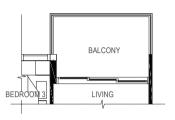
F - Fridge DB - Distribution Board WC - Water Closet W/D - Washer cum Dryer AC - Aircon Ledge

All plans are subjected to amendments as may be approved by the relevant authorities. Floor areas are approximate measurements and are subjected to final survey.

The balcony shall not be enclosed unless with the approved screen. For an illustration of the approved balcony screen, please refer to 'Annexure 1' of this brochure.

TYPE C4BP

85 sq m / (approx. 915 sq ft) INCLUSIVE OF 6 SQ M BALCONY & 4 SQ M AC LEDGE BLK 5 #01-02



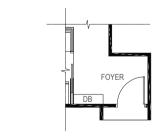
TYPE C4B

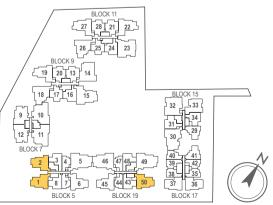
85 sq m / (approx. 915 sq ft) INCLUSIVE OF 6 SQ M BALCONY & 4 SQ M AC LEDGE

BLK 5 #02-02

#03-02 #04-02

#05-02





Key plan not to scale.

TYPE C5P

3-BEDROOM

84 sq m / (approx. 904 sq ft)

INCLUSIVE OF 6 SQ M BALCONY & 3 SQ M AC LEDGE

BLK 5 #01-06*

(*) MIRROR IMAGE

BLK 19 #01-45

TYPE C5

84 sq m / 904 sq ft

INCLUSIVE OF 6 SQ M BALCONY & 3 SQ M AC LEDGE

BLK 5 #02-06*

#03-06*

#04-06*

#05-06*

(*) MIRROR IMAGE

BLK 19

#02-45 #03-45

#04-45

#05-45



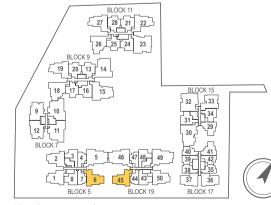


LEGEND:

F - Fridge DB - Distribution Board WC - Water Closet W/D - Washer cum Dryer AC - Aircon Ledge

All plans are subjected to amendments as may be approved by the relevant authorities. Floor areas are approximate measurements and are subjected to final survey.

The balcony shall not be enclosed unless with the approved screen. For an illustration of the approved balcony screen, please refer to 'Annexure 1' of this brochure.



Key plan not to scale.

TYPE C6P

3-BEDROOM

82 sq m / (approx. 883 sq ft) INCLUSIVE OF 6 SQ M BALCONY & 3 SQ M AC LEDGE

BLK 15 #01-33

TYPE C6

82 sq m / (approx. 883 sq ft) INCLUSIVE OF 6 SQ M BALCONY & 3 SQ M AC LEDGE

BLK 15 #02-33

#03-33

#04-33

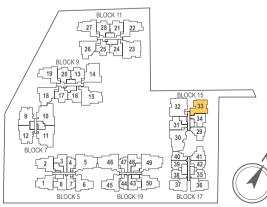
#05-33





F - Fridge DB - Distribution Board WC - Water Closet W/D - Washer cum Dryer AC - Aircon Ledge

All plans are subjected to amendments as may be approved by the relevant authorities. Floor areas are approximate measurements are provided by the relevant authorities are approximate measurements.and are subjected to final survey.



Key plan not to scale.

3-BEDROOM

79 sq m / (approx. 850 sq ft)
INCLUSIVE OF 4 SQ M BALCONY & 4 SQ M AC LEDGE

BLK 17 #01-37 #01-36*

(*) MIRROR IMAGE

79 sq m / (approx. 850 sq ft)
INCLUSIVE OF 4 SQ M BALCONY & 4 SQ M AC LEDGE

BLK 17 #02-37 #02-36* #03-37 #03-36*

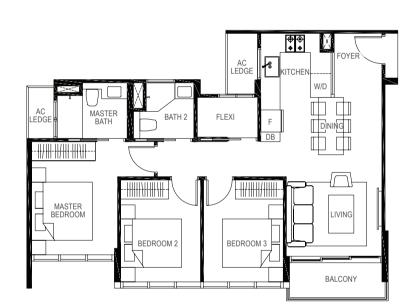
#05-37

TYPE C7

#04-37 #04-36*

#05-36*

(*) MIRROR IMAGE



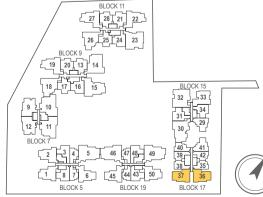


LEGEND:

F - Fridge DB - Distribution Board WC - Water Closet W/D - Washer cum Dryer AC - Aircon Ledge

All plans are subjected to amendments as may be approved by the relevant authorities. Floor areas are approximate measurements and are subjected to final survey.

The balcony shall not be enclosed unless with the approved screen. For an illustration of the approved balcony screen, please refer to 'Annexure 1' of this brochure.



Key plan not to scale.

TYPE D1A

4-BEDROOM

119 sq m / (approx. 1281 sq ft)
INCLUSIVE OF 12 SQ M BALCONY & 6 SQ M AC LEDGE

BLK 19 #02-49 #03-49

#04-49

TYPE D1B

120 sq m / (approx. 1291 sq ft)
INCLUSIVE OF 12 SQ M BALCONY & 6 SQ M AC LEDGE

BLK 19 #02-46*

#03-46*

#04-46*

(*) MIRROR IMAGE

TYPE D1C

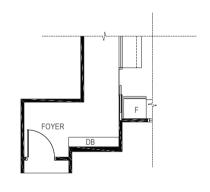
120 sq m / (approx. 1291 sq ft)
INCLUSIVE OF 12 SQ M BALCONY & 6 SQ M AC LEDGE

BLK 5 #02-05

#03-05 #04-05

#05 0

#05-05



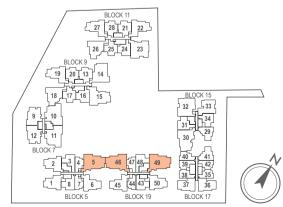
BEDROOM 3 BEDROOM 4 BEDROOM 4 BEDROOM 4 BEDROOM 4 MASTER BEDROOM 4 FLEXI BATH 3 MASTER BATH MASTER BATH MASTER BATH MASTER BATH AC BEDROOM LEDGE FOYER DB



LEGEND:

F - Fridge DB - Distribution Board WC - Water Closet W/D - Washer cum Dryer AC - Aircon Ledge

All plans are subjected to amendments as may be approved by the relevant authorities. Floor areas are approximate measurements and are subjected to final survey.



Key plan not to scale.

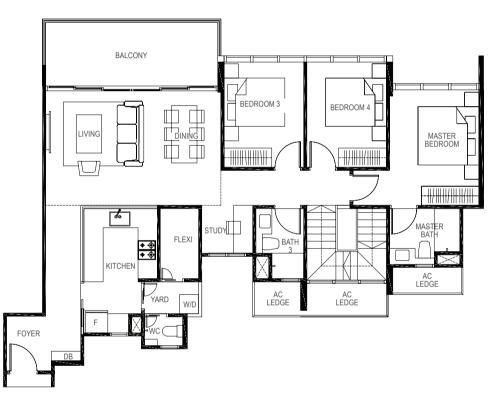
TYPE D1AM

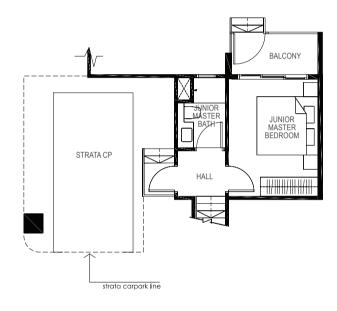
4-BEDROOM + STUDY

169 sq m / (approx. 1819 sq ft)

INCLUSIVE OF 17 SQ M BALCONY, 5 SQ M VOID, 7 SQ M AC LEDGE & 23 SQ M STRATA CARPARK

BLK 19 #01-49





LOWER MEZZANINE

UPPER MEZZANINE

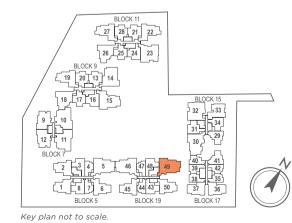


LEGEND:

F - Fridge DB - Distribution Board WC - Water Closet W/D - Washer cum Dryer AC - Aircon Ledge

All plans are subjected to amendments as may be approved by the relevant authorities. Floor areas are approximate measurements and are subjected to final survey.

The balcony shall not be enclosed unless with the approved screen. For an illustration of the approved balcony screen, please refer to 'Annexure 1' of this brochure.

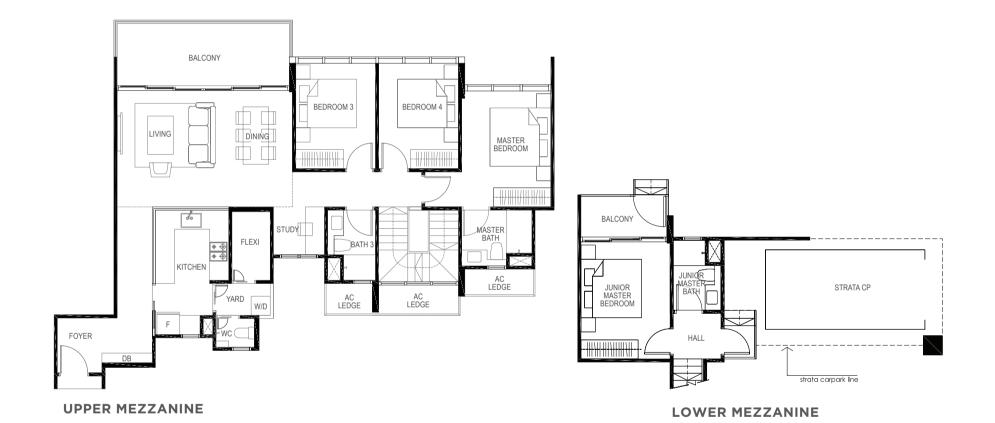


TYPE D1BM

4-BEDROOM + STUDY

170 sq m / (approx. 1830 sq ft) INCLUSIVE OF 16 SQ M BALCONY, 5 SQ M VOID, 6 SQ M AC LEDGE & 24 SQ M STRATA CARPARK

BLK 19 #01-46

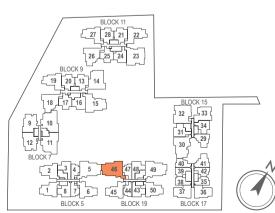




LEGEND:

F - Fridge DB - Distribution Board WC - Water Closet W/D - Washer cum Dryer AC - Aircon Ledge

All plans are subjected to amendments as may be approved by the relevant authorities. Floor areas are approximate measurements and are subjected to final survey.



Key plan not to scale.

TYPE D2

4-BEDROOM + STUDY

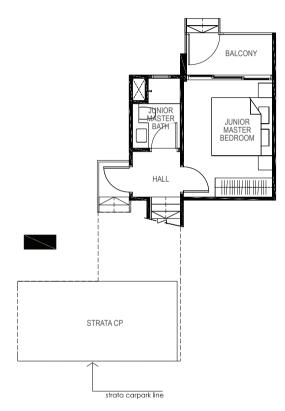
159 sq m / (approx. 1711 sq ft)

INCLUSIVE OF 16 SQ M BALCONY, 5 SQ M VOID, 6 SQ M AC LEDGE & 19 SQ M STRATA CARPARK

BLK 5

TYPE D1CM





LOWER MEZZANINE

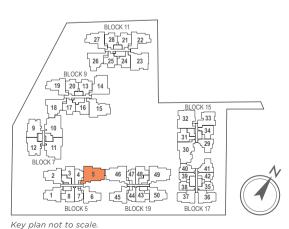


LEGEND:

F - Fridge DB - Distribution Board WC - Water Closet W/D - Washer cum Dryer AC - Aircon Ledge

All plans are subjected to amendments as may be approved by the relevant authorities. Floor areas are approximate measurements and are subjected to final survey.

The balcony shall not be enclosed unless with the approved screen. For an illustration of the approved balcony screen, please refer to 'Annexure 1' of this brochure.



4-BEDROOM

119 sq m / (approx. 1281 sq ft)

INCLUSIVE OF 11 SQ M BALCONY & 6 SQ M AC LEDGE

BLK 15 #02-30 #03-30

#04-30

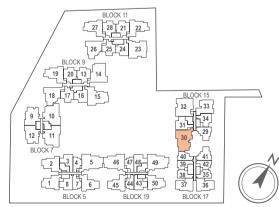




LEGEND:

F - Fridge DB - Distribution Board WC - Water Closet W/D - Washer cum Dryer AC - Aircon Ledge

 $All \ plans \ are subjected \ to \ amendments \ as \ may \ be \ approved \ by \ the \ relevant \ authorities. Floor \ areas \ are \ approximate \ measurements$ and are subjected to final survey.



Key plan not to scale.

TYPE D2M

4-BEDROOM + STUDY

171 sq m / (approx. 1841 sq ft)

INCLUSIVE OF 15. SQ M BALCONY, 5 SQ M VOID, 6 SQ M AC LEDGE & 26 SQ M STRATA CARPARK

BLK 15 #01-30



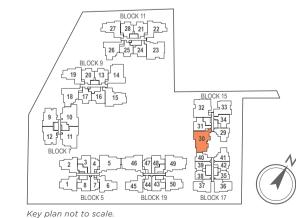


LEGEND:

F - Fridge DB - Distribution Board WC - Water Closet W/D - Washer cum Dryer AC - Aircon Ledge

All plans are subjected to amendments as may be approved by the relevant authorities. Floor areas are approximate measurements and are subjected to final survey.

The balcony shall not be enclosed unless with the approved screen. For an illustration of the approved balcony screen, please refer to 'Annexure 1' of this brochure.



TYPE D3A

4-BEDROOM + STUDY

120 sq m / (approx. 1292 sq ft)

INCLUSIVE OF 12 SQ M BALCONY & 5 SQ M AC LEDGE

#02-10

#03-10

#04-10

TYPE D3B

4-BEDROOM

117 sq m / (approx. 1259 sq ft)

INCLUSIVE OF 12 SQ M BALCONY & 5 SQ M AC LEDGE

BLK 7 #02-11

#03-11

#04-11



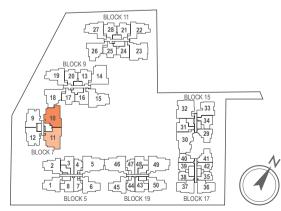




LEGEND:

F - Fridge DB - Distribution Board WC - Water Closet W/D - Washer cum Dryer AC - Aircon Ledge

 $All \ plans \ are subjected \ to \ amendments \ as \ may \ be \ approved \ by \ the \ relevant \ authorities. Floor \ areas \ are \ approximate \ measurements$ and are subjected to final survey.



Key plan not to scale.

TYPE D3AM

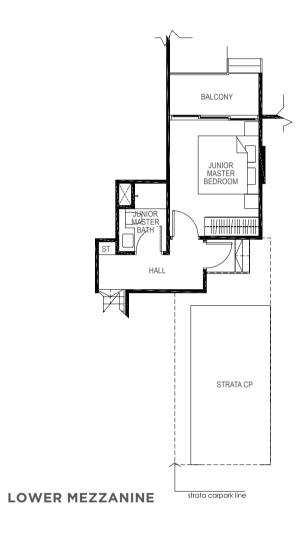
4-BEDROOM + STUDY

164 sq m / (approx. 1765 sq ft)

INCLUSIVE OF 17 SQ M BALCONY, 5 SQ M VOID, 6 SQ M AC LEDGE & 18 SQ M STRATA CARPARK

BLK 7 #01-10





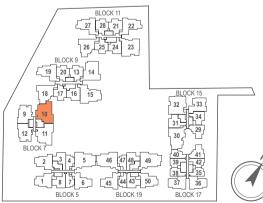


LEGEND:

F - Fridge DB - Distribution Board WC - Water Closet W/D - Washer cum Dryer AC - Aircon Ledge

All plans are subjected to amendments as may be approved by the relevant authorities. Floor areas are approximate measurements and are subjected to final survey.

The balcony shall not be enclosed unless with the approved screen. For an illustration of the approved balcony screen, please refer to 'Annexure 1' of this brochure.



Key plan not to scale.

TYPE D3BM

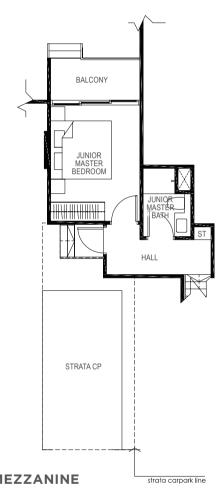
4-BEDROOM

162 sq m / (approx. 1744 sq ft)

INCLUSIVE OF 17 SQ M BALCONY, 5 SQ M VOID, 6 SQ M AC LEDGE & 18 SQ M STRATA CARPARK

BLK 7 #01-11





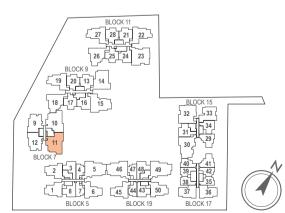
LOWER MEZZANINE



LEGEND:

F - Fridge DB - Distribution Board WC - Water Closet W/D - Washer cum Dryer AC - Aircon Ledge

All plans are subjected to amendments as may be approved by the relevant authorities. Floor areas are approximate measurements and are subjected to final survey.



Key plan not to scale.

TYPE D4

4-BEDROOM

121 sq m / (approx. 1302 sq ft)

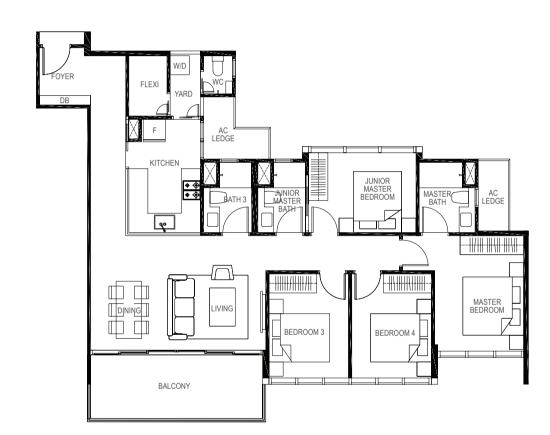
INCLUSIVE OF 12 SQ M BALCONY & 6 SQ M AC LEDGE

BLK 9 #02-15

#03-15

#04-15

#05-15



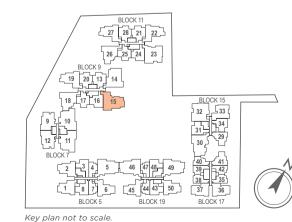


LEGEND:

F - Fridge DB - Distribution Board WC - Water Closet W/D - Washer cum Dryer AC - Aircon Ledge

All plans are subjected to amendments as may be approved by the relevant authorities. Floor areas are approximate measurements and are subjected to final survey.

The balcony shall not be enclosed unless with the approved screen. For an illustration of the approved balcony screen, please refer to 'Annexure 1' of this brochure.



TYPE D4M

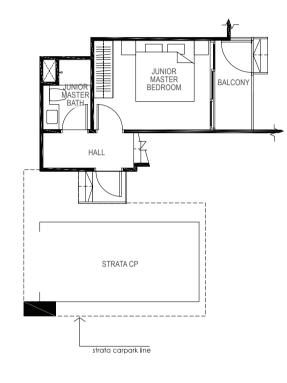
4-BEDROOM + STUDY

171 sq m / (approx. 1841 sq ft)

INCLUSIVE OF 16 SQ M BALCONY, 6 SQ M VOID, 6 SQ M AC LEDGE & 22 SQ M STRATA CARPARK

BLK 9 #01-15





LOWER MEZZANINE

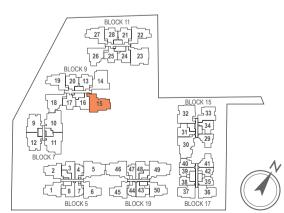
UPPER MEZZANINE



LEGEND:

F - Fridge DB - Distribution Board WC - Water Closet W/D - Washer cum Dryer AC - Aircon Ledge

All plans are subjected to amendments as may be approved by the relevant authorities. Floor areas are approximate measurements and are subjected to final survey.



Key plan not to scale.

-Bedroor

TYPE D5

4-BEDROOM

113 sq m / (approx. 1216 sq ft)
INCLUSIVE OF 8 SQ M BALCONY & 5 SQ M AC LEDGE

BLK 9 #02-14

#03-14

#04-14

#05-14



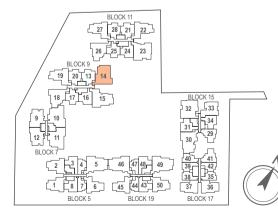


LEGEND:

F - Fridge DB - Distribution Board WC - Water Closet W/D - Washer cum Dryer AC - Aircon Ledge

All plans are subjected to amendments as may be approved by the relevant authorities. Floor areas are approximate measurements and are subjected to final survey.

The balcony shall not be enclosed unless with the approved screen. For an illustration of the approved balcony screen, please refer to 'Annexure 1' of this brochure.



Key plan not to scale.

TYPE D5M

4-BEDROOM + STUDY

162 sq m / (approx. 1744 sq ft)

INCLUSIVE OF 12 SQ M BALCONY, 5 SQ M VOID, 6 SQ M AC LEDGE & 23 SQ M STRATA CARPARK

3LK 9 #01-14



LOWER MEZZANINE

JUNIOR MASTER BALCONY BEDROOM

STRATA CP

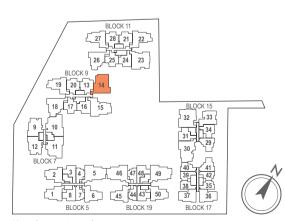
UPPER MEZZANINE



LEGEND:

F - Fridge DB - Distribution Board WC - Water Closet W/D - Washer cum Dryer AC - Aircon Ledge

All plans are subjected to amendments as may be approved by the relevant authorities. Floor areas are approximate measurements and are subjected to final survey.



Key plan not to scale.

TYPE D6A

4-BEDROOM

118 sq m / (approx. 1270 sq ft)

INCLUSIVE OF 11 SQ M BALCONY & 5 SQ M AC LEDGE

BLK 15 #02-32

#03-32

#04-32



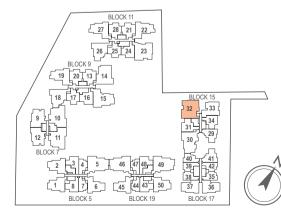


LEGEND:

F - Fridge DB - Distribution Board WC - Water Closet W/D - Washer cum Dryer AC - Aircon Ledge

All plans are subjected to amendments as may be approved by the relevant authorities. Floor areas are approximate measurements and are subjected to final survey.

The balcony shall not be enclosed unless with the approved screen. For an illustration of the approved balcony screen, please refer to 'Annexure 1' of this brochure.



Key plan not to scale.

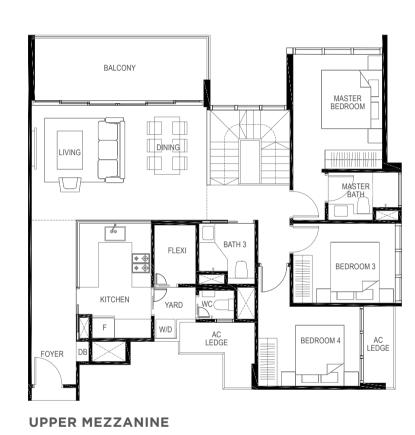
TYPE D6AM

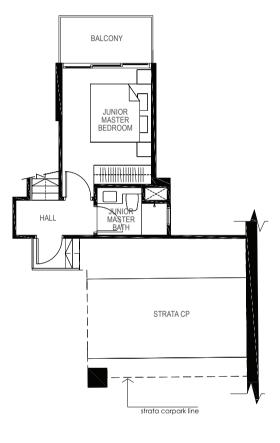
4-BEDROOM

164 sq m / (approx. 1765 sq ft)

INCLUSIVE OF 16 SQ M BALCONY, 6 SQ M VOID, 6 SQ M AC LEDGE & 22 SQ M STRATA CARPARK

BLK 15 #01-32





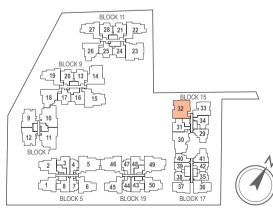
LOWER MEZZANINE

0 1 2 3 4 5m

LEGEND:

F - Fridge DB - Distribution Board WC - Water Closet W/D - Washer cum Dryer AC - Aircon Ledge

All plans are subjected to amendments as may be approved by the relevant authorities. Floor areas are approximate measurements and are subjected to final survey.



Key plan not to scale.

TYPE D6B

4-BEDROOM

122 sq m / (approx. 1313 sq ft)

INCLUSIVE OF 11 SQ M BALCONY & 7 SQ M AC LEDGE

BLK 11 #02-23

#03-23

#04-23



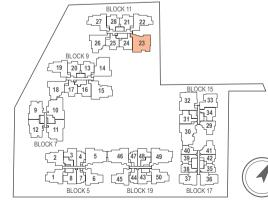


LEGEND:

F - Fridge DB - Distribution Board WC - Water Closet W/D - Washer cum Dryer AC - Aircon Ledge

All plans are subjected to amendments as may be approved by the relevant authorities. Floor areas are approximate measurements and are subjected to final survey.

The balcony shall not be enclosed unless with the approved screen. For an illustration of the approved balcony screen, please refer to 'Annexure 1' of this brochure.



Key plan not to scale.

TYPE D6BM

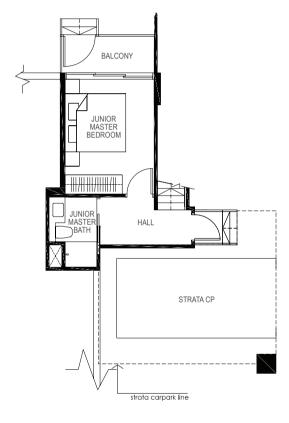
4-BEDROOM

172 sq m / (approx. 1851 sq ft) INCLUSIVE OF 15 SQ M BALCONY, 5 SQ M VOID, 9 SQ M AC LEDGE & 22 SQ M STRATA CARPARK

BLK 11 #01-23



UPPER MEZZANINE



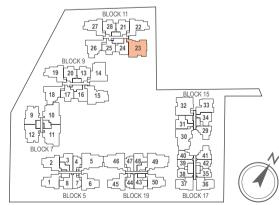
LOWER MEZZANINE



LEGEND:

F - Fridge DB - Distribution Board WC - Water Closet W/D - Washer cum Dryer AC - Aircon Ledge

All plans are subjected to amendments as may be approved by the relevant authorities. Floor areas are approximate measurements and are subjected to final survey.



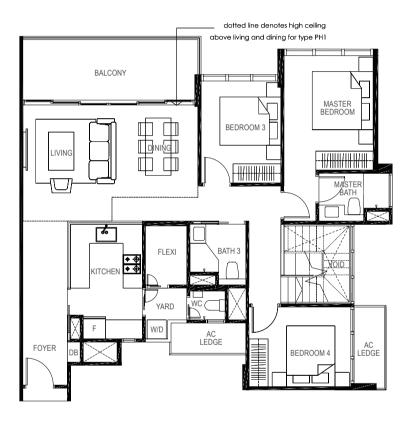
Key plan not to scale.

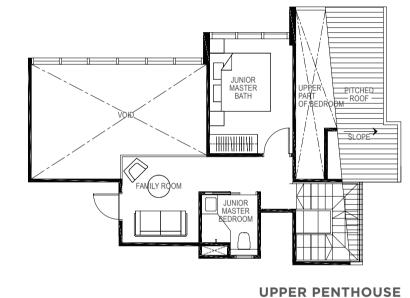
4-BEDROOM

169 sq m / (approx. 1819 sq ft)

INCLUSIVE OF 11 SQ M BALCONY, 5 SQ M AC LEDGE & 35 SQ M VOID

BLK 15 #05-32





LOWER PENTHOUSE

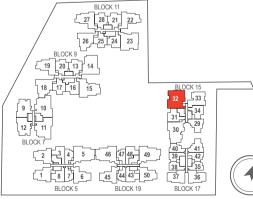


LEGEND:

F - Fridge DB - Distribution Board WC - Water Closet W/D - Washer cum Dryer AC - Aircon Ledge

All plans are subjected to amendments as may be approved by the relevant authorities. Floor areas are approximate measurements and are subjected to final survey.

The balcony shall not be enclosed unless with the approved screen. For an illustration of the approved balcony screen, please refer to 'Annexure 1' of this brochure.



Key plan not to scale.

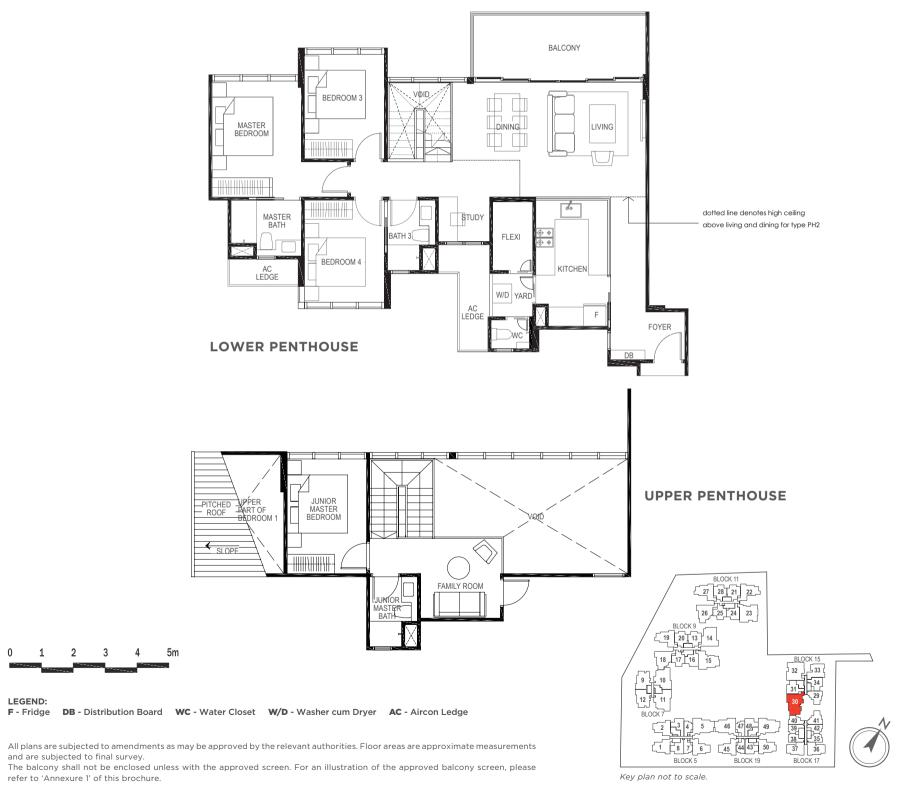
TYPE PH2

4-BEDROOM + STUDY

169 sq m / (approx. 1819 sq ft)

INCLUSIVE OF 12 SQ M BALCONY, 6 SQ M AC LEDGE & 31 SQ M VOID

BLK 15 #05-30



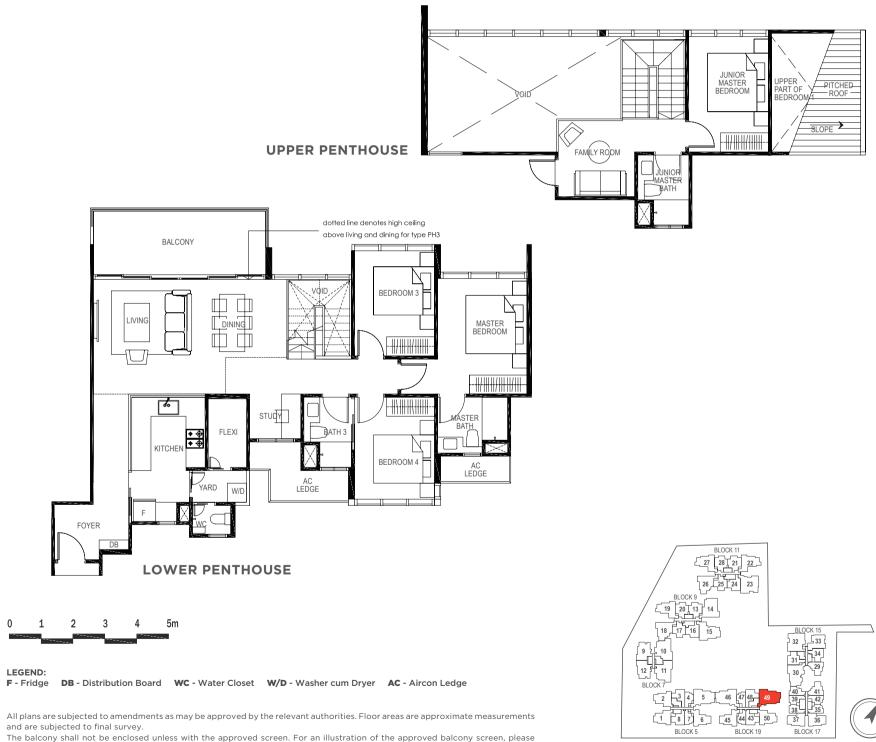
4-BEDROOM + STUDY

169 sq m / (approx. 1819 sq ft)

INCLUSIVE OF 12 SQ M BALCONY, 6 SQ M AC LEDGE & 31 SQ M VOID

BLK 19 #05-49

LEGEND:



and are subjected to final survey.

The balcony shall not be enclosed unless with the approved screen. For an illustration of the approved balcony screen, please refer to 'Annexure 1' of this brochure.



Key plan not to scale.

TYPE PH4

4-BEDROOM + STUDY

173 sq m / (approx. 1862 sq ft)

INCLUSIVE OF 12 SQ M BALCONY, 6 SQ M AC LEDGE & 34 SQ M VOID

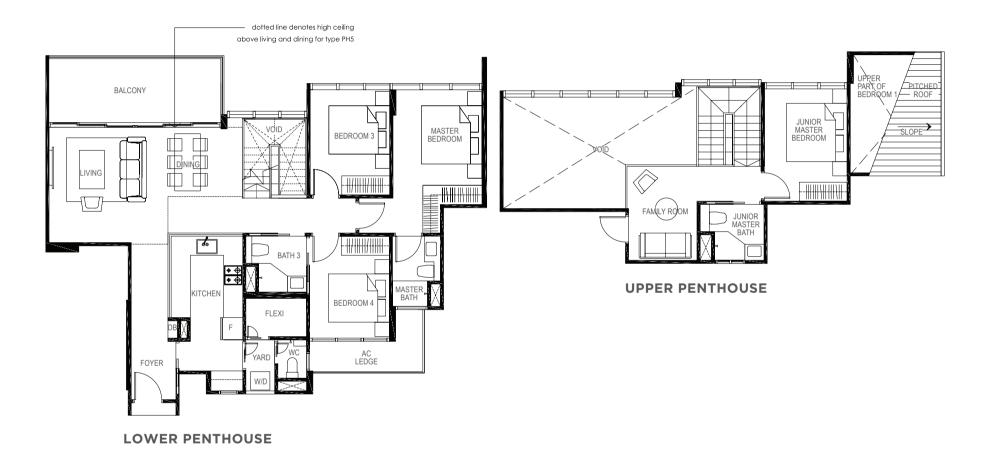
BLK 19 #05-46



4-BEDROOM

168 sq m / (approx. 1808 sq ft)
INCLUSIVE OF 12 SQ M BALCONY, 5 SQ M AC LEDGE & 33 SQ M VOID

BLK 7 #05-11



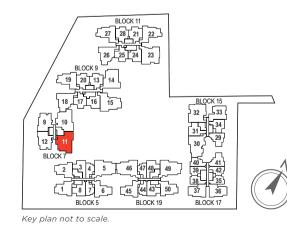


LEGEND:

F - Fridge DB - Distribution Board WC - Water Closet W/D - Washer cum Dryer AC - Aircon Ledge

All plans are subjected to amendments as may be approved by the relevant authorities. Floor areas are approximate measurements and are subjected to final survey.

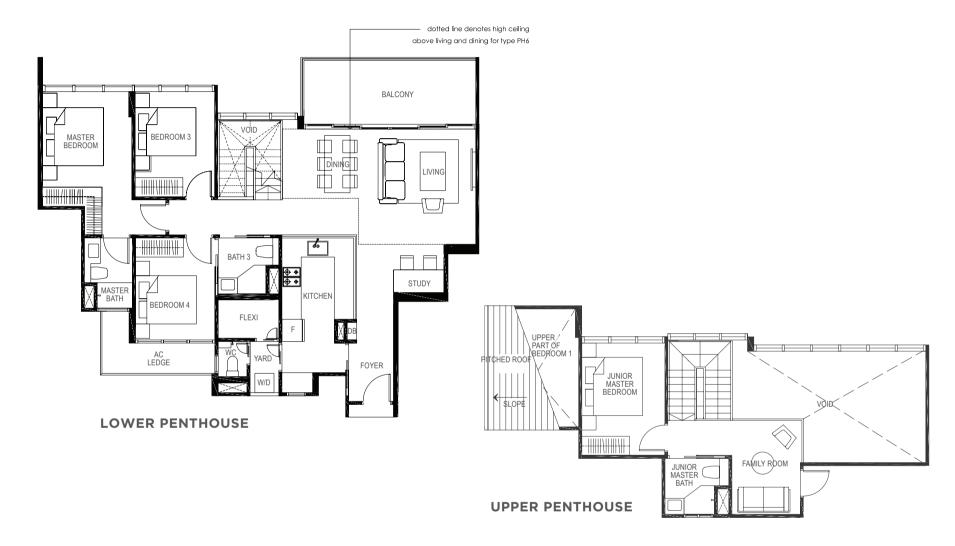
The balcony shall not be enclosed unless with the approved screen. For an illustration of the approved balcony screen, please refer to 'Annexure 1' of this brochure.



TYPE PH6

4-BEDROOM + STUDY

172 sq m / (approx. 1851 sq ft)
INCLUSIVE OF 12 SQ M BALCONY, 5 SQ M AC LEDGE & 33 SQ M VOID
BLK 7 #05-10

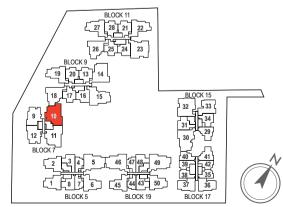




LEGEND:

F - Fridge DB - Distribution Board WC - Water Closet W/D - Washer cum Dryer AC - Aircon Ledge

All plans are subjected to amendments as may be approved by the relevant authorities. Floor areas are approximate measurements and are subjected to final survey.

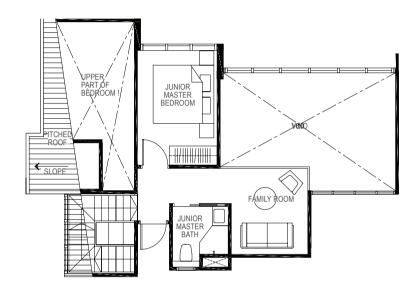


Key plan not to scale.

4-BEDROOM

183 sq m / (approx. 1970 sq ft) INCLUSIVE OF 12 SQ M BALCONY, 6 SQ M AC LEDGE & 41 SQ M VOID BLK 11 #05-23





UPPER PENTHOUSE

LOWER PENTHOUSE

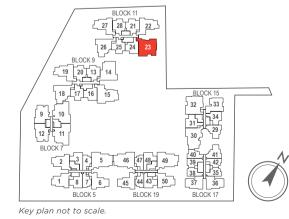


I EGEND

F - Fridge DB - Distribution Board WC - Water Closet W/D - Washer cum Dryer AC - Aircon Ledge

All plans are subjected to amendments as may be approved by the relevant authorities. Floor areas are approximate measurements and are subjected to final survey.

The balcony shall not be enclosed unless with the approved screen. For an illustration of the approved balcony screen, please refer to 'Annexure 1' of this brochure.



SPECIFICATIONS

1. FOUNDATION

Reinforced concrete bored piles and/or reinforced concrete footings and/or raft foundation and/or driven piles.

2. SUPERSTRUCTURE

Reinforced concrete and/or Pre-cast reinforced concrete and/or structural steel.

3. WALLS

- a. External Wall: Reinforced concrete and/or light weight concrete panel and/or pre-cast reinforced concrete wall and/or curtain wall system.
- b. Internal Wall: Reinforced concrete wall and/or light weight concrete panel and/or pre-cast reinforced concrete wall and/or concrete blocks and/or drywall partition.

4. ROOF

Reinforced concrete roof and/or metal roof with insulation and waterproofing

5. CEILING

a. Apartment

i Kitchen, Bathroom, Corridor, Balcony, AC Ledge

Concrete slab and/or ceiling board and/or ceiling WC, Utility, Yard, Unit box-up and/or cement sand plaster and/or skim coat with paint finish to designated area (where applicable)

1st Storey: Room clearance not lower than 2700 mm; Typical Storey: Room clearance not lower than 2400

Penthouse: Room clearance not lower than 2700 mm.

1st Storey: Bulkhead ceiling not lower than 2700 mm; Typical Storey: Bulkhead ceiling not lower than 2400 mm:

Penthouse: Bulkhead ceiling not lower than 2400 mm.

Living/Dining

1st Storey: Room clearance not lower than 4650 mm: Typical Storey: Room clearance not lower than 2900 mm.

Penthouse: Room clearance not lower than 6200 mm.

1st Storey: Bulkhead ceiling not lower than 2700 mm; Typical Storey: Bulkhead ceiling not lower than 2400 mm;

Penthouse: Bulkhead ceiling not lower than 2400 mm.

Bedroom:

1st Storey: Room clearance not lower than 4650 mm; Typical Storey: Room clearance not lower than

Penthouse: Room clearance not lower than 2900 mm. Bedroom under the sloping roof not lower than 2900mm - 6200mm.

1st Storey: Bulkhead ceiling not lower than 2700 mm: Typical Storey: Bulkhead ceiling not lower than Penthouse: Bulkhead ceiling not lower than 2400 mm.

1st Storey: Room clearance not lower than 4650 mm; Typical Storey: Room clearance not lower than 2900 mm

Penthouse: Room clearance not lower than 2900

1st Storey: Bulkhead ceiling not lower than 2700 mm: Typical Storey: Bulkhead ceiling not lower than

Penthouse: Bulkhead ceiling not lower than 2400 mm.

1st Storey: Ceiling not lower than 2700 mm Typical Storey: Ceiling not lower than 2400 mm

Yard / Utility:

1st Storey: Ceiling not lower than 4650 mm Typical Storey: Ceiling not lower than 2900 mm

Bathrooms, powder rooms, WCs and other toilets: Ceiling not lower than 2400 mm Bulkhead ceiling not lower than 2200mm

Unit Corridors:

1st Storey: Ceiling not lower than 2700mm Typical Storey: Ceiling not lower than 2400mm

Balcony / A/C ledge:

1st Storey: Ceiling not lower than 4650 mm Typical Storey: Ceiling not lower than 2900 mm

ii Other parts of the apartment: Skim coat and/or cement sand plaster with paint finish and/or bulkhead to designated areas (where applicable)

b. Common Area

i Lift lobbies at Basement, 1st storey and typical lobbies

Moisture resistant fibrous plaster board and/or calcium silicate board with paint and/or cement sand plaster with paint finish

Level 1 Lift Lobby:

Ceiling not lower than 4300 mm

Typical Lift Lobby:

Ceiling not lower than 2550 mm

Skim coat and/or cement sand plaster with paint finish and/or bulkhead to designated areas

6. FINISHES

ii Generally

a. Wall

i. Unit Study, HS:

Living, Dining, Bedroom, Skim coat and/or cement sand Family Room, Utility, Yard, plaster with paint finish

Kitchen, Bathroom, WC: Tiles and/or skim coat and/or cement sand plaster with paint

finish

ii. Common Area	Lift lobbies:	Tiles and/or skim coat and/or cement sand plaster with paint finish
	Basement Carpark:	Skim coat and/ or cement sand plaster with paint finish
b. Floor		
i. Unit	Living, Dining, Kitchen, Bathrooms, Balcony, Family Room, WC, Utility, Yard, Study	Tiles
	Bedroom	Engineered Timber Flooring
	AC Ledge	Cement sand screed
ii. Common Area	Lift lobbies	Tiles
Alea	Storey Shelter	Cement sand screed
	Basement Carpark:	Floor hardener and epoxy paint

7. WINDOWS

All windows of the apartment shall be aluminium framed window with clear and/or tinted and/or frosted and/or spandrel glass (where applicable) and/or laminated glass

8. DOORS

a.	Main Entrance	Approved fire-rated timber door complete with digital lockset
b.	Living/ Dining / Balcony	Aluminium framed sliding and/or swing glass door and/or fixed glass panel with clear and/or tinted and/or frosted glass
C.	Bedroom, Bathroom	Hollow core timber door
d	Kitchen	Timber framed sliding door with fixed glass panel and/or timber door and/or sliding glass door
e.	Private Roof Terrace	Aluminium framed sliding and/or swing glass door and/or fixed glass panel with clear and/or tinted and/or frosted glass
f.	WC, Utility, Yard	PVC slide and swing door
g.	Storey Shelter	Approved blast-proof metal door
h.	Household Shelter	Approved blast-proof metal door

Good quality locksets and ironmongery to be provided to all doors.

9. SANITARY FITTINGS

a. Master Bathroom i 1 shower cubicle with 1 shower mixer set with rain shower ii 1 wash basin iii 1 mixer iv 1 wall hung water closet v 1 toilet paper holder vi 1 mirror	Brands Grohe Roca Grohe Laufen Grohe
 b. Common Bathroom i 1 shower cubicle with 1 shower mixer set ii 1 wash basin iii 1 mixer iv 1 wall hung water closet 	<u>Brands</u> Grohe Roca Grohe Laufen

v 1 toilet paper holder vi 1 mirror	Grohe -
c. WC (where applicable) i 1 shower set	<u>Brands</u> -
ii 1 bib tap	-
iii 1 basin tap	-
iv 1 pedestal water closet	Johnson Suisse

10. ELECTRICAL INSTALLATION

v 1 toilet paper holder

 a. Electrical wiring within the Unit shall generally be concealed, except those above the suspended (false) ceiling, within DB and at the AC ledge, which shall be in exposed conduits, trays or trunking.

Grohe

b. Refer to Electrical Schedule for details.

11. TV / CABLE SERVICES / FM / TELEPHONE POINTS

Refer to Electrical Schedule for details.

12. LIGHTNING PROTECTION

Lightning Protection System shall be provided in accordance with current edition of Singapore Standard SS555: 2010.

13. PAINTING

a.	External Wall	Spray textured coating and/ or emulsion paint and/ or other approved exterior paint
b.	Internal Wall	Emulsion paint

14. WATERPROOFING

Waterproofing shall be provided to floor slabs of Bathrooms, Kitchen, WCs, Yard, Balcony, Reinforced Concrete Flat Roof, Planter, Swimming Pool and other Pools, Swimming Pool Balancing Tank, Landscape Deck, Basement Carparks (where applicable)

15. DRIVEWAY AND CAR PARK

a. Surface driveway/ Drop Off and Ramp	Concrete/stone pavers and/or tile and/or tarmac and/or concrete floor and/or stone and/ or grass-cell pavers to external driveway at designated areas (where applicable)
b. Basement Car park	Reinforced concrete slab with floor hardener

16. RECREATIONAL FACILITIES

1)	Arrival Canopy	11)	50m Lap Pool
2)	Grand Arrival Plaza	12)	Water Wall
3)	Meeting Pods	13)	Multi-purpose Lawn
4)	Open Lawn	14)	Pavilion
5)	Grand Staircase	15)	Kid's Playground
6)	Clubhouse	16)	Outdoor Fitness Area
7)	Pool Deck	17)	Pocket Garden
8)	BBQ Pavilion	18)	Scented Garden
9)	Kid's Pool	19)	Reflexology Path
10)	Spa Pool	20)	Butterfly Garden

- 21) Courtyard c. Wardrobe Quality wardrobe to all bedrooms
 22) Green Wall
- 23) Garden Walk d. Bathroom Vanity Bathroom cabinets with quartz countertop

17. ADDITIONAL ITEMS e. Hot Water Supply Brands

a. Kitchen Cabinets	Kitchen cabinets with quartz countertop Sink Mixer	Franke Grohe	f. Security System	Intercom System to Units Access Control System at designated common areas Automatic car barrier access system
b. Kitchen Appliances	Telescopic hood Built-in Induction hob (Type A & B) Built-in Gas hob (Type C, D & PH) Built-in Microwave with Grill and	Electrolux Electrolux Electrolux Electrolux		provided at the Main Entrance Closed circuit television system (CCTV) at designated common areas

Electrolux

convection (Type A & B)

Built-in oven (Type C, D & PH)

Refrigerator

g. Air-Conditioning

g. Air-Conditioning

Living/ Dining, Bedrooms

Hot water supply shall be provided to all

Daikin

bathrooms and kitchen

ELECTRICAL SCHEDULE

Washer cum Dryer

Unit Type	Lighting Point	13A Switched Socket Outlet	13A Switched Socket Outlet For Washer cum Dryer	13A Switched Socket Outlet For Fridge	Aircon Isolator	Water Heater	TV Point	Data Point	Telephone Point	Cooker Hood Point	Cooker Hob Point	Induction Hob Point	Electric Oven Point	Microwave Oven Point	Bell Point	Av Intercom Unit	Smoke Detector
A1P / A1	8	11	1	1	1	2	2	2	2	1	0	1	0	1	1	1	1
A2P / A2	8	11	1	1	1	2	2	2	2	1	0	1	0	1	1	1	1
A3P / A3	8	11	1	1	1	2	2	2	2	1	0	1	0	1	1	1	1
A4P / A4	8	11	1	1	1	2	2	2	2	1	0	1	0	1	1	1	1
B1P / B1	10	14	1	1	2	2	3	3	3	1	0	1	0	1	1	1	1
B2P / B2	10	14	1	1	2	2	3	3	3	1	0	1	0	1	1	1	1
B3P / B3	10	14	1	1	2	2	3	3	3	1	0	1	0	1	1	1	1
B4P / B4	10	14	1	1	2	2	3	3	3	1	0	1	0	1	1	1	1
B5P / B5	10	14	1	1	2	2	3	3	3	1	0	1	0	1	1	1	1
B6P / B6	10	15	1	1	2	2	3	3	3	1	0	1	0	1	1	1	1
B7P / B7	12	15	1	1	2	2	3	3	3	1	0	1	0	1	1	1	1
B8P / B8	9	14	1	1	2	2	3	3	3	1	0	1	0	1	1	1	1
C1P / C1	20	20	1	1	2	2	4	4	4	1	1	0	1	0	1	1	1
C2P / C2	18	20	1	1	2	2	4	4	5	1	1	0	1	0	1	1	1
C3P / C3	18	20	1	1	2	2	4	4	4	1	1	0	1	0	1	1	1
C4P / C4	16	20	1	1	2	2	4	4	4	1	1	0	1	0	1	1	1
C5P / C5	16	20	1	1	2	2	4	4	4	1	1	0	1	0	1	1	1
C6P / C6	16	20	1	1	2	2	4	4	4	1	1	0	1	0	1	1	1
C7P / C7	16	20	1	1	2	2	4	4	4	1	1	0	1	0	1	1	1
D1AM	27	26	1	1	3	4	5	6	5	1	1	0	1	0	2	1	1
D1BM	28	26	1	1	3	4	5	6	5	1	1	0	1	0	2	1	1
D1CM	28	26	1	1	3	4	5	6	5	1	1	0	1	0	2	1	1
D2M	27	26	1	1	3	4	5	6	5	1	1	0	1	0	2	1	1
D3AM	26	26	1	1	3	4	5	6	5	1	1	0	1	0	2	1	1
D3BM	26	25	1	1	3	4	5	5	5	1	1	0	1	0	2	1	1
D4M	27	26	1	1	3	4	5	6	5	1	1	0	1	0	2	1	1
D5M	26	26	2	1	3	4	5	6	5	1	1	0	1	0	2	1	1
D6AM	26	25	2	1	3	4	5	5	5	1	1	0	1	0	2	1	1
D6BM	26	25	2	1	3	4	5	5	5	1	1	0	1	0	2	1	1
D1A	21	23	1	1	3	3	5	5	5	1	1	0	1	0	1	1	1
D1B	21	23	1	1	3	3	5	5	5	1	1	0	1	0	1	1	1
D1C	21	23	1	1	3	3	5	5	5	1	1	0	1	0	1	1	1
D2	21	23	1	1	3	3	5	5	5	1	1	0	1	0	1	1	1

D3A	21	23	1	1	3	3	5	5	5	1	1	0	1	0	1	1	1
D3B	21	23	1	1	3	3	5	5	5	1	1	0	1	0	1	1	1
D4	21	23	1	1	3	3	5	5	5	1	1	0	1	0	1	1	1
D5M	18	23	1	1	3	3	5	5	5	1	1	0	1	0	1	1	1
D6A	21	23	1	1	3	3	5	5	5	1	1	0	1	0	1	1	1
D6B	21	23	1	1	3	3	5	5	5	1	1	0	1	0	1	1	1
PH1	26	26	1	1	3	4	6	6	6	1	1	0	1	0	1	1	1
PH2	27	28	1	1	3	4	6	6	6	1	1	0	1	0	1	1	1
PH3	27	26	1	1	3	4	6	6	6	1	1	0	1	0	1	1	1
PH4	27	26	1	1	3	4	6	6	6	1	1	0	1	0	1	1	1
PH5	26	25	1	1	3	4	6	6	6	1	1	0	1	0	1	1	1
PH6	27	26	1	1	3	4	6	6	6	1	1	0	1	0	1	1	1
PH7	27	25	1	1	3	4	6	6	6	1	1	0	1	0	1	1	1

NOTE:

1) All isolators for CU are subjected to A/C equipment configuration

Notes to Specifications

A. Air-conditioning system

To ensure good working condition of the air-conditioning system, the system has to be maintained and cleaned on a regular basis by the Purchaser. This includes the cleaning of filters, clearing of condensate pipes and charging of gas. The Purchaser is advised to engage his own contractor to service the air-conditioning system regularly.

B. Television and/or Internet Access

The Purchaser is liable to pay annual fee, subscription fee and such other fees to the television and/or internet service providers or any other relevant party or any relevant authorities. The Vendor is not responsible to make arrangements with any of the said parties for the service connection for their respective channels and/or internet access.

C. Materials, Fittings, Equipment, Finishes, Installations and Appliances

Subject to clause 14.3, the brand, colour and model as specified for all materials, fittings, equipment, finishes, installations and appliances to be supplied shall be provided subject to the Architect's selection and market availability.

D. Layout/Location of Fan Coil Units, Electrical Points, Television Points, Telecommunication Points, Audio Intercom System, Door Swing Positions and Plaster Ceiling Boards

Layout/Location of fan coil units, electrical points, television points, telecommunication points, audio intercom system, door swing positions and plaster ceiling boards are subject to the Architect's final decision and design.

E. Warranties

Where warranties are given by the manufacturers and/or contractors and/or suppliers of any of the equipment and/or appliances installed by the Vendor at the Unit, the Vendor shall assign to the Purchaser such warranties at the time when possession of the Unit is delivered to the Purchaser. Notwithstanding this assignment, the Vendor shall remain fully responsible for the performance of its obligations under clause 9 and clause 17.

F. False Ceiling

The false ceiling space provision allows for the optimal function and installation of M&E services. Access panels are allocated for ease of maintenance access to concealed M&E equipment for regular cleaning purposes. Where removal of equipment is needed, ceiling works will be required. Location of false ceiling is subject to the Architect's sole discretion and final design.

G. Glass

Glass is manufactured material that is not 100% pure. Invisible nickel sulphide impurities may cause spontaneous glass breakage, which may occur in all glass by all

manufacturers. The Purchaser is recommended to take up home insurance covering glass breakage to cover this possible event. Notwithstanding this note, the Vendor shall remain fully responsible for the performance of its obligations under clause 9 and clause 17.

H. Engineered Timber Flooring

Engineered Timber flooring is manufactured material which contains tonality differences to match natural wood finish. Thus, it is not possible to achieve total consistency of colour and grain in its selection and installation. Engineered timber floors are installed in modular planks and are subject to thermal expansion and contraction beyond the control of the builder and the vendor. Notwithstanding this note, the Vendor shall remain fully responsible for the performance of its obligations under clause 9 and clause 17.

I. Mechanical Ventilation System

Mechanical ventilation fans and ducting are provided to toilets which are not naturally ventilated.

To ensure good working condition of the mechanical ventilation system, the mechanical ventilation system for the exhaust system within internal toilets (where applicable) is to be maintained by the Purchaser on a regular basis.

J. Prefabricated Toilets

Certain bathroom and W.C. may be prefabricated construction and all penetrations are sealed at manufacturer's factory prior to installation on site. Any subsequent penetrations are not recommended as they will compromise the waterproofing warranty.

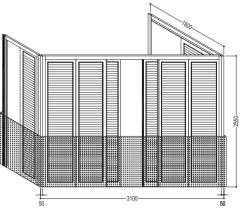
K. Wall

All wall finishes shall be terminated at false ceiling level. There will be no tiles/stone works behind kitchen cabinets/longbath/vanity cabinet/mirror.

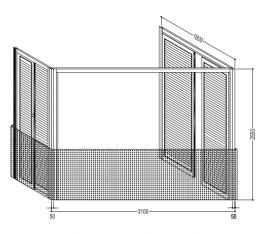
L. Cable Services

The Vendor shall endeavor to procure a service provider for cable television and/ or internet services (the "Cable Services") to provide the necessary cabling or connection from its network to the Unit/Building and/or the Housing Project (or any part or parts thereof), so as to enable the Unit/Building and/or the Housing Project to receive the Cable Services. In the event, despite reasonable efforts being made by the Vendor, the Vendor is unable to procure any service provider to provide the said cabling or connection, thereby resulting in there being no Cable Services available in the Unit/Building and/or the Housing Project, the Vendor shall not be liable to the Purchaser for any compensation or for any damages, costs, fees, expenses or losses whatsoever, or howsoever incurred, by virtue of the Purchaser being unable to obtain the Cable Services in the Unit/Building and/or the Housing Project.

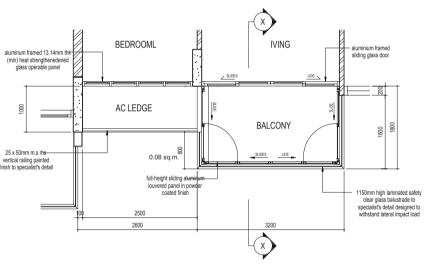
ANNEXURE I



ELEVATION VIEW (SLIDING POSITION)

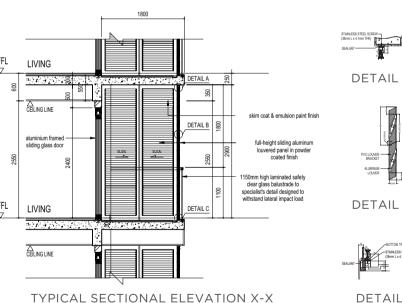


ELEVATION VIEW (OPEN POSITION)



TYPICAL PART PLAN WITH SCREENING

observations of the state of th



Note:

- 1. The proposed balcony screens allow for natural ventilation within the balcony at all times (including the times when the screen is fully closed).
- 2. The installation and cost of the screen shall be borne by the Purchaser. Actual profile of screen subjected to manufacturer's detail

CORPORATE PROFILE



CITY SUITES (SINGAPORE)



9 PENANG ROAD (SINGAPORE)



THE VALES (SINGAPORE)



5 THOMAS MELLON CIRCLE (USA)



VIZ.11.411 10 WIT (00)



TRI-COUNTY MALL (USA)

SingHaiyi Group Ltd. is a fast-growing, diversified real estate company listed on the Mainboard of the Singapore Exchange (SGX), focused on property development, investment and management services. With strategic support from its major shareholders, it is led by a board and management team that has deep insights and strong connections that enable access to unique and rare investment opportunities.

Over the years, SingHaiyi has built a solid track record in property development in Singapore, with well-designed and quality residential properties such as The Vales and City Suites, both rated "CONQUAS STAR" by the Building and Construction Authority.

The Vales has won three awards at the recent 2018 PropertyGuru Asia Property Awards (Singapore), including the Best Executive Condo Development Award, Best Executive Condo Interior Design Award and Best Executive Condo Architectural Design Award. This is an endorsement of the design and quality of SingHaiyi's projects.

Apart from an established track record in residential and commercial property development in Singapore and the U.S., it holds a diversified portfolio of income-generative assets in the commercial and retail sectors, with geographical reach into the United States, Australia and a growing presence in Asia.

Backed by the philosophy of "精诚存信,佳业传承", SingHaiyi is founded on business excellence and integrity, and endeavours to build a trustworthy and reliable brand for enduring growth and a legacy for generations.

AWARDS AND ACCOLADES

PropertyGuru ASIA PROPERTY AWARDS SINGAPORE 2018



THE VALES
by Anchorvale Residences Pte Ltd

BEST EXECUTIVE CONDO
LANDSCAPE
ARCHITECTURAL DESIGN

HIGHLY COMMENDED



THE VALES

by Anchorvale Residences Pte Ltd

BEST EXECUTIVE CONDO

WINNER



THE VALES

by Anchorvale Residences Pte Ltd

BEST EXECUTIVE CONDO

WINNER



THE VALES

by Anchorvale Residences Pte Ltd

BEST EXECUTIVE CONDO INTERIOR DESIGN

WINNER



BCA CONSTRUCTION QUALITY ASSESSMENT SYSTEM

CONQUAS 🖈



CITY SUITES

CHINA CONSTRUCTION (SOUTH PACIFIC)
DEVELOPMENT CO PTE LTD
Main Contractor

CORPORATE RESIDENCE PTE LTD

Developer

Date of Issue: 22/06/2018



THE VALES

CHINA CONSTRUCTION (SOUTH PACIFIC)
DEVELOPMENT CO PTE LTD

Main Contractor

ANCHORVALE RESIDENCES PTE LTD

Developer

Date of Issue: 06/04/2018



BCA GREEN MARK AWARDS



PENANG ROAD

Platinum Award 2017



THE VALES

Gold Plus Award 2015 PROUDLY DEVELOPED BY



BUILDING FOR GENERATIONS 精诚存信 佳业传承

FOR SALES ENQUIRIES: 96 300 300 | www.thegazania.com.sg

Developer: Singhaiyi Huajiang Sun Pte Ltd • Company Registration Number : 201727442K • Developer's Licence No: C1293 • Tenure of Land: Estate in Fee Simple (Freehold) • Expected Date of Vacant Possession: 31 July 2022 • Expected Date of Legal Completion: 31 July 2025 • Lot & Mukim No.: MK24-6165X • Encumbrances: Oversea-Chinese Banking Corporation Limited

While every reasonable care has been taken in preparing this brochure, the developer and its agent cannot be held responsible for any inaccuracies. All statements, specifications and plans are believed to be correct but are not regarded as statements or representations of fact. All information and specifications are current at the time of print and are subject to change as may be required and cannot form part of the contract. All floor plans are subject to any amendments approved or which may be approved by the relevant authorities. Renderings and illustrations are artist's impressions only and photograph's are only decor suggestions and do not necessarily represent as-built standard specifications and none can be regarded as representations of fact. Floor areas are approximate measurements and are subject to final survey. The materials and finishing to be used are subject to changes and availability. The model and the showflat are subject to changes as may be required or approved by the relevant authorities.